

Tool Hire Market Rank & Profile UK 2009

Tool Hire Market Review 2004-2013, Tool Hire Companies Ranking, Profiles, Industry Averages for Sales, Profitability & Key Financials 2004-2013.

October 2009

Rank & Profile Report Contents

1. 2.	INTRODUCTION TO RANK & PROFILE REPORTS	7 8
2.1	Introduction to this Rank & Profile Report	8
	Tool Hire Industry Overview 2004-2013	8
	Average Tool Hire Industry Performance 2004-2013	8
	Tool Hire Market Ranking	8
0.0	Company Profile & Sales Leads	8
2.2	Tool Hire Industry Competitor Listing	9 10
2.3 2.3.1	Tool Hire Market Performance 2004-2013 Tool Hire Market Sales Revenue 2004-2013	10
2.3.1	Tool Hire Market Profit 2004-2013	13
2.3.3	Tool Hire Market Assets 2004-2013	15
2.3.4	Tool Hire Market Liabilities 2004-2013	10
2.3.5	Tool Hire Market Net Worth 2004-2013	19
2.4	Tool Hire Industry Trend Indicators	21
2.4.1	Tool Hire Industry Market Share by Growth, Decline & Static Sales	21
2.4.2	Tool Hire Industry – Structural Changes Over Last 12 Months	22
2.4.3	UK Tool Hire Industry – Volume Market Share by Risk Rating 2009	23
2.4.4	Tool Hire Market Structure – Share by Geographical Region 2009	24
2.4.5	Tool Hire Market Structure – Share by Number of Employees 2009	25
2.4.6	Tool Hire Market Structure – Volume Share by Turnover Band 2009	26
2.4.7	Tool Hire Industry – Share by Location / Office Type 2009	27
2.4.8	Tool Hire Industry – Market Mix by Credit Limit in 2009	28
2.4.9 2.5	Tool Hire Industry – Market Share by Age of Company 2009	29 30
2.5	Tool Hire Company Average Sales Performance 2004-2013 Tool Hire Market Average Sales Revenue 2004-2013	30
2.5.2	Tool Hire Companies' Average Profitability 2004-2013	30
2.5.3	Tool Hire Market Average Assets 2004-2013	34
2.5.4	Tool Hire Market Average Liabilities 2004-2013	36
2.5.5	Tool Hire Market Average Net Worth 2004-2013	38
2.5.6	Tool Hire Market Average Employee/Sales Ratio 2004-2013	39
3.	TOOL HIRE COMPANY RANKINGS	40
3.1	Introduction to the Rankings	40
3.2	Tool Hire Companies' Sales Estimates & Turnover Rank	41
3.2.1	Tool Hire Ranking by Turnover - 2008	41
3.2.2	Individual Tool Hire Company Sales Revenues	42
3.3	Tool Hire Company Ranking by Profit	43
3.4	Company Ranking by Total Assets	44
3.5	Company Ranking by Net Worth	45
3.6	Ranking by Number of Employees	46
4.	TOOL HIRE COMPANY PROFILES	47
	A1 Tool & Plant Hire Ltd - Company Overview & 'At a Glance'	47
	Access Plant Hire & Sales Ltd - Company Overview & 'At a Glance'	48
	Ace Line Plant Ltd - Company Overview & 'At a Glance'	49
	Acorn Hire Centre - Company Overview & 'At a Glance'	50
	Acorn Plant & Tool Hire Ltd - Company Overview & 'At a Glance'	51
	Armec Ltd - Company Overview & 'At a Glance'	52
	Ashtead Plant Hire Company Ltd - Company Overview & 'At a Glance' Aston Tools - Company Overview & 'At a Glance'	53 54
	Banson Tool Hire Ltd - Company Overview & 'At a Glance'	55
	Beaver Tool Hire Ltd - Company Overview & 'At a Glance'	56
	Brandon Hire Plc - Company Overview & 'At a Glance'	57
	Buildog Tool & Plant Hire Ltd - Company Overview & 'At a Glance'	58
	Can-Do Hire Centres - Company Overview & 'At a Glance'	59
	Castle Tool Hire - Company Overview & 'At a Glance'	60
	Ccf Plant Hire Ltd - Company Overview & 'At a Glance'	61
	Champion Hire - Company Overview & 'At a Glance'	62
	Crusader Hire UK Ltd - Company Overview & 'At a Glance'	63
	D & M Hire & Sales Ltd - Company Overview & 'At a Glance'	64
	D M Plant & Tools Ltd - Company Overview & 'At a Glance'	65
	Direct Hire & Sales Ltd - Company Overview & 'At a Glance'	66
	Dormer Plant Hire - Company Overview & 'At a Glance'	67
	Double C Hire And Repair Ltd - Company Overview & 'At a Glance'	68

Express Tool Hire Ltd - Company Overview & 'At a Glance'	69
Fakenham Tool & Equipment Hire Ltd - Company Overview & 'At a Glance'	70
Gap Group Ltd - Company Overview & 'At a Glance'	71
Gem Tool Hire & Sales Ltd - Company Overview & 'At a Glance'	72
H 4 Hire Ltd - Company Overview & 'At a Glance'	73
Harborough Tool Hire - Company Overview & 'At a Glance'	74
Hedon Hire Ltd - Company Overview & 'At a Glance'	75
Hire 1 (South West) Limited - Company Overview & 'At a Glance'	76
Hire Station Ltd - Company Overview & 'At a Glance'	77
HireBase (BuildBase Ltd) - Company Overview & 'At a Glance'	78
Hirepoint Ltd - Company Overview & 'At a Glance'	79
HSS Hire Service Group Ltd - Company Overview & 'At a Glance'	80
Inverclyde Tool Hire Ltd - Company Overview & 'At a Glance'	81
Jewson (Hire Point) - Company Overview & 'At a Glance'	82
JG Martin Plant Hire - Company Overview & 'At a Glance'	83
K N Tools Ltd - Company Overview & 'At a Glance'	84
Kingsbridge Hire Centre Ltd - Company Overview & 'At a Glance'	85
	86
Kougar Tool Hire Ltd - Company Overview & 'At a Glance'	
Kursaal Tool Hire - Company Overview & 'At a Glance'	87
Ladder Hire Ltd - Company Overview & 'At a Glance'	88
Latimer Equipment Services - Company Overview & 'At a Glance'	89
Marchstream Tool Hire Ltd - Company Overview & 'At a Glance'	90
Mid Devon Hire Ltd - Company Overview & 'At a Glance'	91
Moat Plant Hire & Sales Ltd - Company Overview & 'At a Glance'	92
North East Hire Ltd - Company Overview & 'At a Glance'	93
P & G Watson Ltd - Company Overview & 'At a Glance'	94
Pennine Tool Hire Ltd - Company Overview & 'At a Glance'	95
Penrhyn Hire - Company Overview & 'At a Glance'	96
Power Supply Ltd - Company Overview & 'At a Glance'	97
Premier Tool Hire & Sales Ltd - Company Overview & 'At a Glance'	98
Protier Ltd - Company Overview & 'At a Glance'	99
R K Services Ltd - Company Overview & 'At a Glance'	100
R Lord & Co - Company Overview & 'At a Glance'	101
Rapid Plant And Tool Hire - Company Overview & 'At a Glance'	102
Readyhire Ltd - Company Overview & 'At a Glance'	103
Rhino Fixings & Tool Hire Ltd - Company Overview & 'At a Glance'	104
Rotrex Group Ltd - Company Overview & 'At a Glance'	105
RSD Tool Hire - Company Overview & 'At a Glance'	106
South Hams Tool Hire - Company Overview & 'At a Glance'	107
Speedy Hire Plc - Company Overview & 'At a Glance'	108
Supply U.K. Hire Shops Ltd - Company Overview & 'At a Glance'	109
Surrey Hire & Sales Ltd - Company Overview & 'At a Glance'	110
Tamworth Trade Supplies Ltd - Company Overview & 'At a Glance'	111
Thames Valley Hire Services Ltd - Company Overview & 'At a Glance'	112
Tool Services - Company Overview & 'At a Glance'	113
Tool Shack - Company Overview & 'At a Glance'	114
Tool-Time Ltd - Company Overview & 'At a Glance'	115
TP Hire - Company Overview & 'At a Glance'	116
Traction Equipment Services - Company Overview & 'At a Glance'	117
Transcast Plant Hire - Company Overview & 'At a Glance'	118
Trigon Tool Hire - Company Overview & 'At a Glance'	119
Turner Tool Hire - Company Overview & 'At a Glance'	120
Universal Access & Power Plants Ltd - Company Overview & 'At a Glance'	121
Watson Tool Hire & Diy Ltd - Company Overview & 'At a Glance'	122
William Birch & Sons - Company Overview & 'At a Glance'	123
X L Tool & Plant Hire Ltd - Company Overview & 'At a Glance'	124

Market Report Tables & Charts

Figure 1: Tool Hire Company Listing	9
Figure 2: Tool Hire Market Sales 2004-2013 £M	10
Figure 3: Tool Hire Market Total Sales % Change 2004-2013	12
Figure 4: Tool Hire Market Total Profit 2004-2013	13
Figure 5: Tool Hire Industry Total Profit % Change 2004-2013	14
Figure 6: Tool Hire Market Total Assets (Current & Fixed) 2005-2013	15
Figure 7: Tool Hire Industry Assets % Change 2005-2013	16
Figure 8: Tool Hire Market Total Liabilities (Current & Long Term) 2004-2013	17
Figure 9: Tool Hire Market Total Liabilities % Change 2004-2013	18
Figure 10: Tool Hire Industry Net Worth 2004-2013	19
Figure 11: Tool Hire Market Total Net Worth % Change 2004-2013	20
Figure 12: Tool Hire Industry – Market Share by 12 Month Sales Performance	21
Figure 13: Tool Hire Industry – Market Share by 12 Month Sales Performance by Volume	22
Figure 14: Tool Hire Industry Structure– Market Share by Credit Rating by Volume 2009	23
Figure 15: Tool Hire Industry Structure - Share by Geographical Location by Volume 2009	24
Figure 16: Tool Hire Industry Structure - Share by Number of Employees by Volume 2009	25
Figure 17: Tool Hire Industry Structure - Share by Turnover Band by Volume 2009	26
Figure 18: Tool Hire Industry Structure - Share by Office / Location Type by Volume 2009	27
Figure 18: Tool Hire Industry Structure - Share by Credit Limit 2009	28
Figure 18: Tool Hire Industry Structure - Share by Age 2009	29
Figure 19: Tool Hire Market Average Sales Turnover 2004-2013	30
Figure 20: Tool Hire Market Average Sales % Change 2004-2013	31
Figure 21: Tool Hire Market Average Profitability 2004-2013	32
Figure 22: Tool Hire Market Average Profitability % Change 2004-2013	33
Figure 23: Tool Hire Market Average Total Assets 2005-2013	34
Figure 24: Tool Hire Market Average Assets % Change 2005-2013	35
Figure 25: Tool Hire Market Average Total Liabilities 2004-2013	36
Figure 26: Tool Hire Market Average Liabilities % Change 2004-2013	37
Figure 27: Tool Hire Market Average Net Worth 2004-2013	38
Figure 28: Tool Hire Market Average Net Worth % Change 2004-2013	38
Figure 29: Tool Hire Industry Average Sales / Employees Ratio 2004-2013	39
Table 30: Ranking by Turnover 2008 - Tool Hire Providers	41
Table 31: Turnover Estimates (£M) 2008 - Tool Hire Companies	42
Table 32: Ranking by Profit - Tool Hire Companies	43 44
Table 33: Ranking by Assets 2008– Tool Hire Providers	44
Table 34: Ranking by Net Worth– Tool Hire Companies	45 46
Table 35: Ranking by Number of Employees A1 Tool & Plant Hire Ltd - 4 Year KPIs to Year End 30/04/08	40
Access Plant Hire & Sales Ltd - 4 Year KPIs to Year End 31/01/09	48
Access Flant Time & Sales Eld - 4 Tear KFIS to Tear End 31/01/09 Ace Line Plant Ltd - 4 Year KPIs to Year End 31/10/08	40
Acorn Hire Centre - 4 Year KPIs to Year End 30/04/08	49 50
Acorn Plant & Tool Hire Ltd - 4 Year KPIs to Year End 30/06/08	50
Armec Ltd - 4 Year KPIs to Year End 31/12/08	52
Ashtead Plant Hire Company Ltd - 4 Year KPIs to Year End 30/04/08	53
Aston Tools - 4 Year KPIs to Year End 31/03/07	54
Banson Tool Hire Ltd - 4 Year KPIs to Year End 31/01/09	55
Beaver Tool Hire Ltd - 4 Year KPIs to Year End 31/01/08	56
Brandon Hire Plc - 4 Year KPIs to Year End 31/07/08	57
Bulldog Tool & Plant Hire Ltd - 4 Year KPIs to Year End 31/03/09	58
Can-Do Hire Centres - 4 Year KPIs to Year End 30/04/08	59
Castle Tool Hire - 4 Year KPIs to Year End 31/12/07	60
Ccf Plant Hire Ltd - 4 Year KPIs to Year End 31/10/08	61
Champion Hire - 4 Year KPIs to Year End 31/03/08	62
Crusader Hire UK Ltd - 4 Year KPIs to Year End 31/07/08	63
D & M Hire & Sales Ltd - 4 Year KPIs to Year End 31/05/07	64
D M Plant & Tools Ltd - 4 Year KPIs to Year End 30/11/07	65
Direct Hire & Sales Ltd - 4 Year KPIs to Year End 30/06/08	66
Dormer Plant Hire - 4 Year KPIs to Year End 31/03/08	67
Double C Hire And Repair Ltd - 4 Year KPIs to Year End 31/08/08	68
Express Tool Hire Ltd - 4 Year KPIs to Year End 30/09/08	69
Fakenham Tool & Equipment Hire Ltd - 4 Year KPIs to Year End 31/08/08	70

Gap Group Lid - 4 Year KPIs to Year End 31/03/08 71 Gam Tool Hire & Sales Lid - 4 Year KPIs to Year End 30/09/08 72 H 4 Hire Lid - 4 Year KPIs to Year End 31/03/08 74 Harborough Tool Hire - 4 Year KPIs to Year End 31/03/08 75 Hire Station Lid - 4 Year KPIs to Year End 31/03/08 75 Hire Station Lid - 4 Year KPIs to Year End 31/03/08 77 Hire Station Lid - 4 Year KPIs to Year End 31/03/08 77 Hire Station Lid - 4 Year KPIs to Year End 31/10/08 79 Hire Station Lid - 4 Year KPIs to Year End 31/10/08 80 Inversityde Tool Hire Lid - 4 Year KPIs to Year End 31/10/07 82 Jewson - 4 Year KPIs to Year End 31/12/07 82 JG Martin Plant Hire - 4 Year KPIs to Year End 31/12/07 84 Kingspridge Hire Centre Lid - 4 Year KPIs to Year End 31/06/08 85 Kugar Tool Hire Lid - 4 Year KPIs to Year End 31/02/08 86 Kussal Tool Hire Lid - 4 Year KPIs to Year End 31/12/08 86 Kussal Tool Hire Lid - 4 Year KPIs to Year End 31/12/08 86 Kussal Tool Hire Lid - 4 Year KPIs to Year End 31/12/08 87 Ladier Equipment Services - 4 Year KPIs to Year End 31/12/08 88 Mito Devon Hire Lid - 4 Year KPIs t	© MTW Research 2009	
H 4 Hire Ltd - 4 Year KPIs to Year End 31/03/08 73 Harborough Tool Hire - 4 Year KPIs to Year End 33/03/08 74 Hedon Hire Ltd - 4 Year KPIs to Year End 30/09/08 75 Hire Station Ltd - 4 Year KPIs to Year End 31/03/08 77 Hire Station Ltd - 4 Year KPIs to Year End 31/12/07 76 Hire Station Ltd - 4 Year KPIs to Year End 31/00/08 70 Hire Station Ltd - 4 Year KPIs to Year End 31/00/08 80 Invercive Group Ltd - 4 Year KPIs to Year End 31/01/08 80 Jewson - 4 Year KPIs to Year End 31/12/07 82 JG Martin Plant Hire - 4 Year KPIs to Year End 31/02/08 83 Kungsbridge Hire Ltd - 4 Year KPIs to Year End 31/02/08 86 Kursal Tool Hire Ltd - 4 Year KPIs to Year End 31/02/08 86 Kursal Tool Hire - 4 Year KPIs to Year End 31/02/08 88 Ladmer Equipment Services - 4 Year KPIs to Year End 31/02/08 88 Ladmer Equipment Services - 4 Year KPIs to Year End 31/02/08 90 Mid Devon Hire Ltd - 4 Year KPIs to Year End 31/02/07 91 Mota Plant Hire & Sales Ltd - 4 Year KPIs to Year End 31/02/07 91 Mota Plant Hire & Sales Ltd - 4 Year KPIs to Year End 31/02/07 91 Mota Plant Hire & Sales Ltd - 4 Ye	Gap Group Ltd - 4 Year KPIs to Year End 31/03/08	71
Harborough Tool Hire - 4 Year KPIs to Year End 31/03/08 74 Hedon Hire Ld - 4 Year KPIs to Year End 31/03/08 75 Hire 1 (South West) Limited - 4 Year KPIs to Year End 31/12/07 76 Hire Station Ld - 4 Year KPIs to Year End 31/03/08 77 Hire Station Ld - 4 Year KPIs to Year End 31/12/08 80 Invercived Fool Hire Ld - 4 Year KPIs to Year End 31/03/08 81 Invercived Fool Hire Ld - 4 Year KPIs to Year End 31/03/08 81 Jewson - 4 Year KPIs to Year End 31/12/07 82 JG Martin Plant Hire - 4 Year KPIs to Year End 31/03/08 83 K N Tools Ld - 4 Year KPIs to Year End 31/02/07 84 Kougar Tool Hire Ld - 4 Year KPIs to Year End 31/02/08 85 Kougar Tool Hire Ld - 4 Year KPIs to Year End 31/02/08 86 Kursaal Tool Hire Ld - 4 Year KPIs to Year End 31/02/08 87 Ladder Hire Ld - 4 Year KPIs to Year End 31/02/08 89 Mid Devon Hire Ld - 4 Year KPIs to Year End 31/02/07 91 Mot Plant Hire Sales Ld - 4 Year KPIs to Year End 31/02/07 91 Mot Plant Hire Ld - 4 Year KPIs to Year End 31/02/07 92 Ponthe Salt Hire Ld - 4 Year KPIs to Year End 31/02/07 92 Ponthe El Ld - 4 Year KPIs to Year End 31/03/		
Hedon H ^T re Ltd - 4 Year KPIs to Year End 30/09/08 75 Hire 1 (South West) Limited - 4 Year KPIs to Year End 31/12/07 76 Hire Station Ltd - 4 Year KPIs to Year End 31/00/08 77 Hire Station Ltd - 4 Year KPIs to Year End 31/00/08 77 Hire Station Ltd - 4 Year KPIs to Year End 31/00/08 81 Jewson - 4 Year KPIs to Year End 31/12/07 82 JG Martin Plant Hire - 4 Year KPIs to Year End 31/02/07 84 Kingsbridge Hire Centre Ltd - 4 Year KPIs to Year End 31/02/07 84 Kungabridge Hire Centre Ltd - 4 Year KPIs to Year End 31/02/07 84 Kunsal Tool Hire Ltd - 4 Year KPIs to Year End 31/02/07 84 Kunsal Tool Hire Ltd - 4 Year KPIs to Year End 31/02/08 85 Ladder Hire Ltd - 4 Year KPIs to Year End 31/02/08 87 Ladder Hire Ltd - 4 Year KPIs to Year End 31/02/07 91 Mid Devon Hire Ltd - 4 Year KPIs to Year End 31/02/07 91 Mid Devon Hire Ltd - 4 Year KPIs to Year End 31/02/07 91 Mid Devon Hire Ltd - 4 Year KPIs to Year End 31/02/07 91 Mid Devon Hire Ltd - 4 Year KPIs to Year End 31/02/07 91 Portine Tool Hire Ltd - 4 Year KPIs to Year End 31/02/07 93 P 4 G Watson Ltd - 4 Year KPIs to		
Hire 1 (South West) Limited - 4 Year KPIs to Year End 31/12/07 76 Hire Station Ltd - 4 Year KPIs to Year End 31/10/08 77 Hirspoint Ltd - 4 Year KPIs to Year End 31/10/08 80 Invercived Fool Hire Ltd - 4 Year KPIs to Year End 31/11/208 81 Jewson - 4 Year KPIs to Year End 31/12/07 82 JG Martin Part Hire - 4 Year KPIs to Year End 31/12/07 84 Kingsbridge Hire Centre Ltd - 4 Year KPIs to Year End 31/12/08 85 Kougar Tool Hire Ltd - 4 Year KPIs to Year End 31/12/08 86 Kursaal Tool Hire Ltd - 4 Year KPIs to Year End 31/08/08 87 Ladder Hire Ltd - 4 Year KPIs to Year End 31/12/08 86 Kursaal Tool Hire Ltd - 4 Year KPIs to Year End 31/12/08 87 Marchstream Tool Hire Ltd - 4 Year KPIs to Year End 31/12/08 89 Marchstream Tool Hire Ltd - 4 Year KPIs to Year End 31/12/07 81 Moat Plant Hire & Sales Ltd - 4 Year KPIs to Year End 31/12/07 81 Moat Plant Hire Ltd - 4 Year KPIs to Year End 31/03/08 93 P & G Watson Ltd - 4 Year KPIs to Year End 31/03/08 93 P & G Watson Ltd - 4 Year KPIs to Year End 31/03/08 93 P & G Watson Ltd - 4 Year KPIs to Year End 31/03/08 96 Power Suppi L	•	
Hire Station Ltd - 4 Year KPIs to Year End 31/03/08 77 Hirepoint Ltd - 4 Year KPIs to Year End 31/02/08 79 Hirepoint Ltd - 4 Year KPIs to Year End 31/02/08 80 Invertyde Tool Hire Ltd - 4 Year KPIs to Year End 31/02/07 82 Jewson - 4 Year KPIs to Year End 31/02/07 82 JG Martin Plant Hire - 4 Year KPIs to Year End 31/02/07 82 JG Martin Plant Hire - 4 Year KPIs to Year End 31/02/07 82 JG Martin Plant Hire - 4 Year KPIs to Year End 31/02/08 85 Kursaal Tool Hire Ltd - 4 Year KPIs to Year End 31/02/08 86 Kursaal Tool Hire - 4 Year KPIs to Year End 31/02/08 87 Ladder Hire Ltd - 4 Year KPIs to Year End 31/02/08 89 Marchstream Tool Hire Ltd - 4 Year KPIs to Year End 31/02/08 80 Marchstream Tool Hire Ltd - 4 Year KPIs to Year End 31/02/08 90 Notat Plant Hire & Sales Ltd - 4 Year KPIs to Year End 31/02/08 90 Pennine Tool Hire Ltd - 4 Year KPIs to Year End 31/02/08 93 P & G Watson Ltd - 4 Year KPIs to Year End 31/02/08 94 Power Supply Ltd - 4 Year KPIs to Year End 31/02/08 94 Power Supply Ltd - 4 Year KPIs to Year End 31/02/08 97 Penting Tool Hire Ltd - 4 Year KPIs		
Hirepoint Ltd - 4 Year KPIs to Year End 31/10/0879HSS Hire Service Group Ltd - 4 Year KPIs to Year End 31/12/0880Invercivide Tool Hire Ltd - 4 Year KPIs to Year End 31/12/0782Jewson - 4 Year KPIs to Year End 31/12/0783KI Tools Ltd - 4 Year KPIs to Year End 31/12/0883K N Tools Ltd - 4 Year KPIs to Year End 31/12/0886Kingsbridge Hire Centre Ltd - 4 Year KPIs to Year End 31/12/0886Kursaal Tool Hire - L 4 Year KPIs to Year End 31/12/0886Kursaal Tool Hire - 4 Year KPIs to Year End 31/08/0888Ladder Hire Ltd - 4 Year KPIs to Year End 31/08/0888Ladder Hire Ltd - 4 Year KPIs to Year End 31/12/0890Marchstream Tool Hire Ltd - 4 Year KPIs to Year End 30/09/0889Marchstream Tool Hire Ltd - 4 Year KPIs to Year End 30/09/0890Mid Devon Hire Ltd - 4 Year KPIs to Year End 31/12/0791Moat Plant Hire & Sales Ltd - 4 Year KPIs to Year End 31/03/0893P & G Watson Ltd - 4 Year KPIs to Year End 31/03/0893P & G Watson Ltd - 4 Year KPIs to Year End 31/03/0896Power Suppi Ltd - 4 Year KPIs to Year End 31/03/0896Power Suppi Ltd - 4 Year KPIs to Year End 31/03/0896Protier Ltd - 4 Year KPIs to Year End 31/03/0890Protier Ltd - 4 Year KPIs to Year End 31/03/0890Protier Ltd - 4 Year KPIs to Year End 31/03/0890Protier Ltd - 4 Year KPIs to Year End 31/03/0890Protier Ltd - 4 Year KPIs to Year End 31/03/0890R S Services Ltd - 4 Year KPIs to Year End 31/03/0890R Services Ltd		
HSS Hire Service Group Ltd - 4 Year KPIs to Year End 31/12/08 80 Invercivide Tool Hire Ltd - 4 Year KPIs to Year End 31/01/08 81 Jewson - 4 Year KPIs to Year End 31/12/07 82 JG Martin Plant Hire - 4 Year KPIs to Year End 31/03/08 83 K N Tools Ltd - 4 Year KPIs to Year End 31/02/07 84 Kingsbridge Hire Centre Ltd - 4 Year KPIs to Year End 31/02/08 85 Kousaal Tool Hire - 4 Year KPIs to Year End 31/02/08 86 Laitmer Equipment Services - 4 Year KPIs to Year End 31/02/08 89 Marchstream Tool Hire Ltd - 4 Year KPIs to Year End 31/12/08 90 Mid Devon Hire Ltd - 4 Year KPIs to Year End 31/12/08 90 Mot Plant Hire & Sales Ltd - 4 Year KPIs to Year End 31/12/07 91 Noth East Hire Ltd - 4 Year KPIs to Year End 31/02/08 92 North East Hire Ltd - 4 Year KPIs to Year End 31/02/08 93 Pennine Tool Hire Ltd - 4 Year KPIs to Year End 31/03/08 96 Power Supply Ltd - 4 Year KPIs to Year End 31/03/08 96 Provier Ltd - 4 Year KPIs to Year End 31/03/08 90 R K Savisces Ltd - 4 Year KPIs to Year End 31/03/08 90 R K Services Ltd - 4 Year KPIs to Year End 31/03/08 90 R K Services Ltd - 4		
Inverciyde Tool Hire Ldi - 4 Year KPIs to Year End 31/01/08 81 Jewson - 4 Year KPIs to Year End 31/12/07 82 G Martin Plant Hire - 4 Year KPIs to Year End 31/12/07 84 Kingsbridge Hire Centre Ldi - 4 Year KPIs to Year End 31/12/08 85 Kougar Tool Hire Ldi - 4 Year KPIs to Year End 31/12/08 86 Kursaal Tool Hire - 4 Year KPIs to Year End 31/05/08 87 Ladder Hire Ldi - 4 Year KPIs to Year End 31/05/08 87 Ladder Hire Ldi - 4 Year KPIs to Year End 31/05/08 88 Ladder Hire Ldi - 4 Year KPIs to Year End 31/02/08 89 Marchstream Tool Hire Ldi - 4 Year KPIs to Year End 31/02/08 90 Mid Devon Hire Ldi - 4 Year KPIs to Year End 31/02/07 91 Mat Plant Hire & Sales Ldi - 4 Year KPIs to Year End 28/02/08 94 Pennine Tool Hire Ldi - 4 Year KPIs to Year End 31/03/08 93 P & G Watson Ldi - 4 Year KPIs to Year End 31/03/08 97 Pennine Tool Hire Ldi - 4 Year KPIs to Year End 31/03/08 96 Power Supply Ldi - 4 Year KPIs to Year End 31/03/08 97 Premier Tool Hire & Sales Ldi - 4 Year KPIs to Year End 31/03/08 97 Protier Ldi - 4 Year KPIs to Year End 31/03/08 97 Protier Ld - 4 Year KPIs t	•	
Jewson - 4 Year KPIs to Year End 31/12/07 82 JG Martin Plant Hire - 4 Year KPIs to Year End 31/02/08 83 KN Tools LIC 4 Year KPIs to Year End 31/12/07 84 Kingsbridge Hire Centre LIC - 4 Year KPIs to Year End 31/12/08 86 Kursaal Tool Hire LIC 4 Year KPIs to Year End 31/12/08 86 Kursaal Tool Hire - 4 Year KPIs to Year End 31/02/08 87 Laddrer Hire LIC - 4 Year KPIs to Year End 31/02/08 89 Marchstream Tool Hire LIC - 4 Year KPIs to Year End 31/12/08 90 Mid Devon Hire LIC - 4 Year KPIs to Year End 31/12/07 91 Moat Plant Hire & Sales LIC - 4 Year KPIs to Year End 31/12/07 91 Moat Plant Hire & Sales LIC - 4 Year KPIs to Year End 31/02/09 92 North East Hire LIC - 4 Year KPIs to Year End 31/02/09 92 North East Hire LIC - 4 Year KPIs to Year End 31/02/09 92 Porting LIC - 4 Year KPIs to Year End 31/02/08 93 P & G Watson LIC - 4 Year KPIs to Year End 31/02/08 93 Proting LIC - 4 Year KPIs to Year End 31/02/08 96 Proting LIC - 4 Year KPIs to Year End 31/02/08 96 Proting LIC - 4 Year KPIs to Year End 31/02/08 96 Premier Tool Hire A Sales LIC - 4 Year KPIs to Year End 3		
JG Martin Plant Hire - 4 Year KPIs to Year End 31/03/0883K N Tools Ltd - 4 Year KPIs to Year End 31/12/0784Kingsbridge Hire Centre Ltd - 4 Year KPIs to Year End 31/05/0885Kursaal Tool Hire Ltd - 4 Year KPIs to Year End 31/05/0887Ladder Hire Ltd - 4 Year KPIs to Year End 31/05/0888Latimer Equipment Services - 4 Year KPIs to Year End 31/02/0889Marchstream Tool Hire Ltd - 4 Year KPIs to Year End 31/02/0889Marchstream Tool Hire Ltd - 4 Year KPIs to Year End 31/02/0890Mid Devon Hire Ltd - 4 Year KPIs to Year End 31/12/0791Moat Plant Hire & Sales Ltd - 4 Year KPIs to Year End 28/02/0992Ponthe East Hire Ltd - 4 Year KPIs to Year End 31/07/0791Pennine Tool Hire Ltd - 4 Year KPIs to Year End 31/07/0795Pennine Tool Hire Ltd - 4 Year KPIs to Year End 31/02/0896Power Supply Ltd - 4 Year KPIs to Year End 31/03/0897Power Supply Ltd - 4 Year KPIs to Year End 31/03/0890R K Services Ltd - 4 Year KPIs to Year End 31/03/0890R K Services Ltd - 4 Year KPIs to Year End 30/04/09101Radythire Ltd - 4 Year KPIs to Year End 31/03/08100R Lord & Co - 4 Year KPIs to Year End 30/04/09101Radythire Ltd - 4 Year KPIs to Year End 30/04/09102Radythire Ltd - 4 Year KPIs to Year End 30/04/08106South Hams Tool Hire Ltd - 4 Year KPIs to Year End 30/04/08106South Hams Tool Hire Ltd - 4 Year KPIs to Year End 30/04/08106South Ltd - 4 Year KPIs to Year End 30/04/08106South Hams Tool Hire Ltd - 4 Year KP	,	
K N Tools Ltd - 4 Year KPIs to Year End 31/12/07 84 Kingsbridge Hire Centre Ltd - 4 Year KPIs to Year End 31/05/08 85 Kougar Tool Hire Ltd - 4 Year KPIs to Year End 31/05/08 87 Ladder Hire Ltd - 4 Year KPIs to Year End 31/05/08 87 Ladmer Hire Ltd - 4 Year KPIs to Year End 31/05/08 89 Marchstream Tool Hire Ltd - 4 Year KPIs to Year End 31/12/08 89 Mid Devon Hire Ltd - 4 Year KPIs to Year End 31/12/07 91 Moat Plant Hire & Sales Ltd - 4 Year KPIs to Year End 31/12/07 91 Moat Plant Hire & Sales Ltd - 4 Year KPIs to Year End 31/12/07 93 P & G Watson Ltd - 4 Year KPIs to Year End 31/07/07 95 Pennine Tool Hire Ltd - 4 Year KPIs to Year End 31/03/08 97 Promier Tool Hire & Sales Ltd - 4 Year KPIs to Year End 31/03/08 97 Promier Tool Hire & Sales Ltd - 4 Year KPIs to Year End 31/03/08 99 R K Services Ltd - 4 Year KPIs to Year End 31/03/08 90 R K Services Ltd - 4 Year KPIs to Year End 31/03/08 90 R K Services Ltd - 4 Year KPIs to Year End 31/03/08 90 R K Services Ltd - 4 Year KPIs to Year End 31/03/08 90 R K Services Ltd - 4 Year KPIs to Year End 31/03/08 100 R South And Tool Hire - 4 Year KPIs to Year End 31/03/08		
Kingsbridge Hire Centre Ltd - 4 Year KPIs to Year End 31/12/08 85 Kougar Tool Hire Ltd - 4 Year KPIs to Year End 31/12/08 86 Kursaal Tool Hire Ltd - 4 Year KPIs to Year End 31/08/08 87 Ladder Hire Ltd - 4 Year KPIs to Year End 31/08/08 88 Latimer Equipment Services - 4 Year KPIs to Year End 31/08/08 89 Marchstream Tool Hire Ltd - 4 Year KPIs to Year End 31/12/08 90 Mote Plant Hire & Sales Ltd - 4 Year KPIs to Year End 31/12/07 91 Moat Plant Hire & Sales Ltd - 4 Year KPIs to Year End 28/02/09 92 North East Hire Ltd - 4 Year KPIs to Year End 31/03/08 93 Pennine Tool Hire Ltd - 4 Year KPIs to Year End 31/03/08 94 Pennine Tool Hire Ltd - 4 Year KPIs to Year End 31/03/08 97 Pentryn Hire - 4 Year KPIs to Year End 31/03/08 97 Premier Tool Hire & Sales Ltd - 4 Year KPIs to Year End 31/03/08 90 Power Supply Ltd - 4 Year KPIs to Year End 31/03/08 90 R K Services Ltd - 4 Year KPIs to Year End 31/03/08 90 R Lord & Co - 4 Year KPIs to Year End 31/03/08 90 R Lord & Co - 4 Year KPIs to Year End 31/03/07 104 Rotin Ed 4 Year KPIs to Year End 31/03/07 100 R Rino Fixin		
Kougar Tool Hire Ltd - 4 Year KPIs to Year End 31/12/08 86 Kursal Tool Hire - 4 Year KPIs to Year End 31/05/08 87 Ladder Hire Ltd - 4 Year KPIs to Year End 31/08/08 88 Latmer Equipment Services - 4 Year KPIs to Year End 31/12/08 90 Marchstream Tool Hire Ltd - 4 Year KPIs to Year End 31/12/07 91 Moat Plant Hire & Year KPIs to Year End 31/12/07 91 Morth East Hire Ltd - 4 Year KPIs to Year End 31/12/07 91 Morth East Hire Ltd - 4 Year KPIs to Year End 31/12/07 91 Morth East Hire Ltd - 4 Year KPIs to Year End 31/02/09 92 Penrine Tool Hire Ltd - 4 Year KPIs to Year End 31/02/08 94 Penrine Tool Hire A Year KPIs to Year End 31/02/08 94 Penrine Tool Hire & Sales Ltd - 4 Year KPIs to Year End 31/02/07 95 Prower Supply Ltd - 4 Year KPIs to Year End 31/02/07 98 Protier Ltd - 4 Year KPIs to Year End 31/02/07 98 R K Services Ltd - 4 Year KPIs to Year End 31/02/07 98 Rotra & Co - 4 Year KPIs to Year End 30/04/09 102 Readyhire Ltd - 4 Year KPIs to Year End 30/04/09 102 Readyhire Ltd - 4 Year KPIs to Year End 30/04/09 102 Rotra & Coop Ltd - 4 Year KPIs to Year End 30/04		
Kursaal Tool Hire - 4 Year KPIs to Year End 31/05/0887Ladder Hire Ltd - 4 Year KPIs to Year End 31/02/0888Latimer Equipment Services - 4 Year KPIs to Year End 30/09/0889Marchstream Tool Hire Ltd - 4 Year KPIs to Year End 31/12/0790Mid Devon Hire Ltd - 4 Year KPIs to Year End 31/12/0791Moat Plant Hire & Sales Ltd - 4 Year KPIs to Year End 28/02/0992Noth East Hire Ltd - 4 Year KPIs to Year End 28/02/0993P & G Watson Ltd - 4 Year KPIs to Year End 28/02/0894Pennine Tool Hire Ltd - 4 Year KPIs to Year End 31/07/0795Pennine Tool Hire Ltd - 4 Year KPIs to Year End 31/03/0996Power Supply Ltd - 4 Year KPIs to Year End 31/03/0897Premier Tool Hire & Sales Ltd - 4 Year KPIs to Year End 31/02/0798Protier Ltd - 4 Year KPIs to Year End 31/03/0890R Lord & Co - 4 Year KPIs to Year End 30/04/09100R Lord & Co - 4 Year KPIs to Year End 30/04/09101Raind Plant And Tool Hire - 4 Year KPIs to Year End 31/03/07104Roter Group Ltd - 4 Year KPIs to Year End 30/04/08105RSD Tool Hire Plas to Year End 30/04/08106RSD Tool Hire Plas to Year End 30/04/08106RSD Tool Hire Plas to Year End 31/03/09108Supply U.K. Hire Shops Ltd - 4 Year KPIs to Year End 30/04/08106RSD Tool Hire Plas to Year End 31/03/09108Supply U.K. Hire Shops Ltd - 4 Year KPIs to Year End 31/03/09108Supply U.K. Hire Shops Ltd - 4 Year KPIs to Year End 31/03/08110Tamworth Trade Supplies Ltd - 4 Year KPIs to Year End 31/02/08		
Ladder Hire Ltd - 4 Year KPIs to Year End 31/08/0888Latimer Equipment Services - 4 Year KPIs to Year End 30/09/0889Marchstream Tool Hire Ltd - 4 Year KPIs to Year End 31/12/0890Mid Devon Hire Ltd - 4 Year KPIs to Year End 31/12/0791Moat Plant Hire & Sales Ltd - 4 Year KPIs to Year End 30/10/0893P & G Watson Ltd - 4 Year KPIs to Year End 30/10/0893P & G Watson Ltd - 4 Year KPIs to Year End 30/10/0894Pennine Tool Hire Ltd - 4 Year KPIs to Year End 31/07/0795Penntyn Hire - 4 Year KPIs to Year End 31/03/0897Premier Tool Hire & Sales Ltd - 4 Year KPIs to Year End 31/12/0798Protier Ltd - 4 Year KPIs to Year End 31/03/0897Premier Tool Hire & Sales Ltd - 4 Year KPIs to Year End 31/12/0798Protier Ltd - 4 Year KPIs to Year End 31/03/0890R K Services Ltd - 4 Year KPIs to Year End 31/03/08100R Lord & Co - 4 Year KPIs to Year End 31/03/08100R Carvices Ltd - 4 Year KPIs to Year End 31/03/08100R Carvices Ltd - 4 Year KPIs to Year End 31/03/07104Rotrex Group Ltd - 4 Year KPIs to Year End 30/04/08105SD Tool Hire - 4 Year KPIs to Year End 30/04/08106South Hams Tool Hire Ltd - 4 Year KPIs to Year End 30/04/08107Speedy Hire PIc - 4 Year KPIs to Year End 30/04/08107Speedy Hire PIC - 4 Year KPIs to Year End 30/04/08109Surrey Hire & Sales Ltd - 4 Year KPIs to Year End 30/04/08109Surrey Hire & Sales Ltd - 4 Year KPIs to Year End 30/04/08111Tamworth Trade Supplies Ltd - 4 Year KPIs to		
Latimer Equipment Services - 4 Year KPIs to Year End 30/09/0889Marchstream Tool Hire Ltd - 4 Year KPIs to Year End 31/12/0890Mid Devon Hire Ltd - 4 Year KPIs to Year End 31/12/0791Moat Plant Hire & Sales Ltd - 4 Year KPIs to Year End 28/02/0992Noth East Hire Ltd - 4 Year KPIs to Year End 30/11/0893P & G Watson Ltd - 4 Year KPIs to Year End 28/02/0894Pennine Tool Hire Ltd - 4 Year KPIs to Year End 31/07/0795Penntyn Hire - 4 Year KPIs to Year End 31/03/0897Premier Tool Hire Ltd - 4 Year KPIs to Year End 31/03/0897Premier Tool Hire & Sales Ltd - 4 Year KPIs to Year End 31/03/0899Protier Ltd - 4 Year KPIs to Year End 31/03/0890R K Services Ltd - 4 Year KPIs to Year End 31/03/0890R Lord & Co - 4 Year KPIs to Year End 31/03/0890R Lord & Co - 4 Year KPIs to Year End 31/03/08100R Lord & Co - 4 Year KPIs to Year End 31/03/08100R Lord & Co - 4 Year KPIs to Year End 31/03/07103Rhino Fixings & Tool Hire - 4 Year KPIs to Year End 31/03/07104Rotrex Group Ltd - 4 Year KPIs to Year End 31/03/07104Rotrex Group Ltd - 4 Year KPIs to Year End 31/03/09106South Hams Tool Hire - 4 Year KPIs to Year End 31/04/08107Speedy Hire Pic - 4 Year KPIs to Year End 31/03/09108Supply U.K. Hire Shops Ltd - 4 Year KPIs to Year End 31/03/08110Supply U.K. Hire Shops Ltd - 4 Year KPIs to Year End 31/03/08111Tamsort Jalley Hire Services Ltd - 4 Year KPIs to Year End 31/02/08112Tool Shack - 4 Year KPI		
Marchstream Tool Hire Ltd - 4 Year KPIs to Year End 31/12/08 90 Mid Devon Hire Ltd - 4 Year KPIs to Year End 30/12/07 91 Moar Plant Hire & Sales Ltd - 4 Year KPIs to Year End 28/02/09 92 North East Hire Ltd - 4 Year KPIs to Year End 28/02/08 94 Pennine Tool Hire Ltd - 4 Year KPIs to Year End 31/07/07 95 Pennine Tool Hire Ltd - 4 Year KPIs to Year End 31/03/09 96 Power Supply Ltd - 4 Year KPIs to Year End 31/03/08 97 Premier Tool Hire & Sales Ltd - 4 Year KPIs to Year End 31/03/08 99 P K Services Ltd - 4 Year KPIs to Year End 31/03/08 90 R Lord & Co - 4 Year KPIs to Year End 30/06/08 99 R K Services Ltd - 4 Year KPIs to Year End 30/06/08 90 Red Watson Ltd - 4 Year KPIs to Year End 30/04/09 101 Rapid Plant And Tool Hire - 4 Year KPIs to Year End 30/04/09 102 Readyhire Ltd - 4 Year KPIs to Year End 30/04/08 105 RSD Tool Hire Ld - 4 Year KPIs to Year End 30/04/08 105 RSD Tool Hire - 4 Year KPIs to Year End 30/04/08 106 South Hams Tool Hire - 4 Year KPIs to Year End 30/04/08 107 Speedy Hire PIC - 4 Year KPIs to Year End 30/04/08 107 Supply U.K. Hire Shops Lt		
Mid Devon Hire Ltd - 4 Year KPIs to Year End 31/12/0791Moat Plant Hire & Sales Ltd - 4 Year KPIs to Year End 28/02/0992North East Hire Ltd - 4 Year KPIs to Year End 28/02/0893P & G Watson Ltd - 4 Year KPIs to Year End 28/02/0894Pennine Tool Hire Ltd - 4 Year KPIs to Year End 31/07/0795Penrhyn Hire - 4 Year KPIs to Year End 31/03/0897Premier Tool Hire & Sales Ltd - 4 Year KPIs to Year End 31/03/0897Premier Tool Hire & Sales Ltd - 4 Year KPIs to Year End 31/03/0897Premier Tool Hire & Sales Ltd - 4 Year KPIs to Year End 31/03/0899R K Services Ltd - 4 Year KPIs to Year End 30/04/09101R Lord & Co - 4 Year KPIs to Year End 30/04/09101R Lord & Co - 4 Year KPIs to Year End 30/04/09102Readyhire Ltd - 4 Year KPIs to Year End 30/04/09103Rhino Fixings & Tool Hire Ltd - 4 Year KPIs to Year End 31/03/07104Rotrex Group Ltd - 4 Year KPIs to Year End 30/04/08105RSD Tool Hire - 4 Year KPIs to Year End 30/04/08106South Hams Tool Hire - 4 Year KPIs to Year End 30/04/08106Supply U.K. Hire Shops Ltd - 4 Year KPIs to Year End 30/04/08107Speedy Hire Plc - 4 Year KPIs to Year End 31/03/09108Supply U.K. Hire Shops Ltd - 4 Year KPIs to Year End 31/02/08110Tamworth Trade Supplies Ltd - 4 Year KPIs to Year End 31/02/08111Thames Valley Hire Services Ltd - 4 Year KPIs to Year End 31/02/08112Tool Services - 4 Year KPIs to Year End 31/03/08113Tool Shack - 4 Year KPIs to Year End 31/03/08114To		
Moat Plant Hire & Sales Ltd - 4 Year KPIs to Year End 28/02/0992North East Hire Ltd - 4 Year KPIs to Year End 30/11/0893P & G Watson Ltd - 4 Year KPIs to Year End 28/02/0894Pennine Tool Hire Ltd - 4 Year KPIs to Year End 31/03/0996Power Supply Ltd - 4 Year KPIs to Year End 31/03/0897Premier Tool Hire & Sales Ltd - 4 Year KPIs to Year End 31/12/0798Protier Ltd - 4 Year KPIs to Year End 31/03/0899R K Services Ltd - 4 Year KPIs to Year End 31/03/0899R Lord & Co - 4 Year KPIs to Year End 31/03/08100R Lord & Co - 4 Year KPIs to Year End 31/03/08100R Lord & Co - 4 Year KPIs to Year End 30/04/09101Rapid Plant And Tool Hire - 4 Year KPIs to Year End 30/04/09102Readyhire Ltd - 4 Year KPIs to Year End 30/04/09103Rhino Fixings & Tool Hire Ltd - 4 Year KPIs to Year End 31/03/07104Rotrex Group Ltd - 4 Year KPIs to Year End 30/04/08105South Hams Tool Hire - 4 Year KPIs to Year End 30/04/08106South Hams Tool Hire - 4 Year KPIs to Year End 30/04/08109Surpely U.K. Hire Shops Ltd - 4 Year KPIs to Year End 30/04/08109Surpely U.K. Hire Shops Ltd - 4 Year KPIs to Year End 31/12/08111Thames Valley Hire Services Ltd - 4 Year KPIs to Year End 31/03/09118Tool Services - 4 Year KPIs to Year End 31/03/08112Tool Services - 4 Year KPIs to Year End 31/03/08112Tool Services - 4 Year KPIs to Year End 31/03/08113Tool Shack - 4 Year KPIs to Year End 31/03/08111Thames Valley Hire Services Ltd -		
North East Hire Ltd - 4 Year KPIs to Year End 30/11/08 93 P & G Watson Ltd - 4 Year KPIs to Year End 28/02/08 94 Pennine Tool Hire Ltd - 4 Year KPIs to Year End 31/07/07 95 Pennine Tool Hire Ltd - 4 Year KPIs to Year End 31/03/08 97 Premier Tool Hire & Sales Ltd - 4 Year KPIs to Year End 31/03/08 97 Premier Tool Hire & Sales Ltd - 4 Year KPIs to Year End 31/12/07 98 Protier Ltd - 4 Year KPIs to Year End 30/06/08 99 R K Services Ltd - 4 Year KPIs to Year End 30/04/09 100 Rapid Plant And Tool Hire - 4 Year KPIs to Year End 30/04/09 101 Rapid Plant And Tool Hire Ltd - 4 Year KPIs to Year End 30/04/09 102 Readyhire Ltd - 4 Year KPIs to Year End 30/04/08 105 RSD Tool Hire - 4 Year KPIs to Year End 30/04/08 106 South Hams Tool Hire - 4 Year KPIs to Year End 30/04/08 106 South Hams Tool Hire - 4 Year KPIs to Year End 30/04/08 107 Speedy Hire Plc - 4 Year KPIs to Year End 30/04/08 107 Speedy Hire Plc - 4 Year KPIs to Year End 30/04/08 100 Surrey Hire Sales Ltd - 4 Year KPIs to Year End 30/04/08 100 Surrey Hire Sales Ltd - 4 Year KPIs to Year End 31/02/08 110 Ta		
P & G Watson Ltd - 4 Year KPIs to Year End 28/02/0894Pennine Tool Hire Ltd - 4 Year KPIs to Year End 31/07/0795Penrhyn Hire - 4 Year KPIs to Year End 31/03/0996Power Supply Ltd - 4 Year KPIs to Year End 31/03/0897Premier Tool Hire & Sales Ltd - 4 Year KPIs to Year End 31/12/0798Protier Ltd - 4 Year KPIs to Year End 31/03/0899R K Services Ltd - 4 Year KPIs to Year End 31/03/08100R Lord & Co - 4 Year KPIs to Year End 31/03/08100Rapid Plant And Tool Hire - 4 Year KPIs to Year End 30/04/09102Readyhire Ltd - 4 Year KPIs to Year End 31/12/07103Rhino Fixings & Tool Hire Ltd - 4 Year KPIs to Year End 31/03/07104Rotrex Group Ltd - 4 Year KPIs to Year End 30/04/08105Supply UK, Hire Shops Ltd - 4 Year KPIs to Year End 30/04/08106South Hams Tool Hire - 4 Year KPIs to Year End 30/04/08107Speedy Hire Plc - 4 Year KPIs to Year End 30/04/08109Surrey Hire & Sales Ltd - 4 Year KPIs to Year End 30/04/08109Surrey Hire & Sales Ltd - 4 Year KPIs to Year End 30/04/08109Surrey Hire & Sales Ltd - 4 Year KPIs to Year End 30/04/08110Tamworth Trade Supplies Ltd - 4 Year KPIs to Year End 31/12/08111Thames Valley Hire Services Ltd - 4 Year KPIs to Year End 31/12/08112Tool Shack - 4 Year KPIs to Year End 31/12/08113Tool Shack - 4 Year KPIs to Year End 31/12/08114Tool Shack - 4 Year KPIs to Year End 31/05/08117Transcast Plant Hire - 4 Year KPIs to Year End 31/05/08118Trigon Tool Hire - 4 Yea		
Pennine Tool Hire Ltd - 4 Year KPIs to Year End 31/07/07 95 Penntyn Hire - 4 Year KPIs to Year End 31/03/09 96 Power Supply Ltd - 4 Year KPIs to Year End 31/03/08 97 Premier Tool Hire & Sales Ltd - 4 Year KPIs to Year End 31/12/07 98 Protier Ltd - 4 Year KPIs to Year End 31/03/08 99 R K Services Ltd - 4 Year KPIs to Year End 31/03/08 100 R Lord & Co - 4 Year KPIs to Year End 31/03/08 100 Rapid Plant And Tool Hire - 4 Year KPIs to Year End 30/04/09 102 Readyhire Ltd - 4 Year KPIs to Year End 31/12/07 103 Rhino Fixings & Tool Hire Ltd - 4 Year KPIs to Year End 31/03/07 104 Rotrex Group Ltd - 4 Year KPIs to Year End 30/04/08 105 SUpply U.K. Hire Shops Ltd - 4 Year KPIs to Year End 30/04/08 106 South Hams Tool Hire - 4 Year KPIs to Year End 30/04/08 107 Speedy Hire Pic - 4 Year KPIs to Year End 30/04/08 109 Surgely Jire Pic - 4 Year KPIs to Year End 31/12/08 110 Tamworth Trade Supplies Ltd - 4 Year KPIs to Year End 30/06/08 110 Supply U.K. Hire Solvices Ltd - 4 Year KPIs to Year End 30/06/08 111 Thames Valley Hire Services Ltd - 4 Year KPIs to Year End 31/12/08 111		
Penrhyn Hire - 4 Year KPIs to Year End 31/03/09 96 Power Supply Ltd - 4 Year KPIs to Year End 31/03/08 97 Premier Tool Hire & Sales Ltd - 4 Year KPIs to Year End 31/12/07 98 Protier Ltd - 4 Year KPIs to Year End 30/06/08 99 R K Services Ltd - 4 Year KPIs to Year End 31/03/08 100 R Lord & Co - 4 Year KPIs to Year End 31/03/08 100 R Lord & Co - 4 Year KPIs to Year End 31/03/08 100 Raid Plant And Tool Hire - 4 Year KPIs to Year End 30/04/09 101 Radyhire Ltd - 4 Year KPIs to Year End 31/03/07 103 Raino Fixings & Tool Hire Ltd - 4 Year KPIs to Year End 31/03/07 104 Rotrex Group Ltd - 4 Year KPIs to Year End 30/04/08 105 Supply U.K. Hire Shops Ltd - 4 Year KPIs to Year End 30/04/08 107 Speedy Hire Pic - 4 Year KPIs to Year End 30/04/08 109 Surply U.K. Hire Shops Ltd - 4 Year KPIs to Year End 30/04/08 109 Surply U.K. Hire Shops Ltd - 4 Year KPIs to Year End 31/12/08 111 Thames Valley Hire Pic - 4 Year KPIs to Year End 31/12/08 111 Thames Valley Hire Supplies Ltd - 4 Year KPIs to Year End 31/05/08 112 Tool Services - 4 Year KPIs to Year End 31/12/08 112 Tool Sh		
Power Supply Ltd - 4 Year KPIs to Year End 31/03/08 97 Premier Tool Hire & Sales Ltd - 4 Year KPIs to Year End 31/12/07 98 Protier Ltd - 4 Year KPIs to Year End 30/06/08 99 R K Services Ltd - 4 Year KPIs to Year End 31/03/08 100 R Lord & Co - 4 Year KPIs to Year End 31/03/08 100 R Lord & Co - 4 Year KPIs to Year End 30/04/09 101 Readyhire Ltd - 4 Year KPIs to Year End 31/03/07 103 Rhino Fixings & Tool Hire Ld - 4 Year KPIs to Year End 31/03/07 104 Rotrex Group Ltd - 4 Year KPIs to Year End 30/04/08 105 RSD Tool Hire - 4 Year KPIs to Year End 30/04/08 106 South Hams Tool Hire - 4 Year KPIs to Year End 30/04/08 107 Speedy Hire PIc - 4 Year KPIs to Year End 30/04/08 109 Surrey Hire & Sales Ltd - 4 Year KPIs to Year End 30/04/08 109 Surrey Hire & Sales Ltd - 4 Year KPIs to Year End 31/12/08 110 Tamworth Trade Supplies Ltd - 4 Year KPIs to Year End 31/02/08 112 Tool Services - 4 Year KPIs to Year End 31/12/08 112 Tool Services - 4 Year KPIs to Year End 31/12/08 113 Tool Services - 4 Year KPIs to Year End 31/05/08 115 Traction Equipment Services - 4 Year KPIs		
Premier Tool Hire & Sales Ltd - 4 Year KPIs to Year End 31/12/07 98 Protier Ltd - 4 Year KPIs to Year End 30/06/08 99 R K Services Ltd - 4 Year KPIs to Year End 31/03/08 100 R Lord & Co - 4 Year KPIs to Year End 31/03/09 101 Rapid Plant And Tool Hire - 4 Year KPIs to Year End 30/04/09 102 Readyhire Ltd - 4 Year KPIs to Year End 31/12/07 103 Rhino Fixings & Tool Hire Ltd - 4 Year KPIs to Year End 31/03/07 104 Rotrex Group Ltd - 4 Year KPIs to Year End 30/04/08 105 SSD Tool Hire - 4 Year KPIs to Year End 30/04/08 106 South Hams Tool Hire - 4 Year KPIs to Year End 30/04/08 107 Speedy Hire PIc - 4 Year KPIs to Year End 30/04/08 107 Speedy Hire PIc - 4 Year KPIs to Year End 30/04/08 109 Surrey Hire & Sales Ltd - 4 Year KPIs to Year End 30/04/08 109 Surrey Hire & Sales Ltd - 4 Year KPIs to Year End 31/12/08 111 Thames Valley Hire Services Ltd - 4 Year KPIs to Year End 31/12/08 111 Thames Valley Hire Services Ltd - 4 Year KPIs to Year End 31/05/08 112 Tool Services - 4 Year KPIs to Year End 31/12/08 113 Tool Shack - 4 Year KPIs to Year End 31/05/08 115 Transca		
R K Services Ltd - 4 Year KPIs to Year End 31/03/08 100 R Lord & Co - 4 Year KPIs to Year End 30/04/09 101 Rapid Plant And Tool Hire - 4 Year KPIs to Year End 30/04/09 102 Readyhire Ltd - 4 Year KPIs to Year End 31/12/07 103 Rhino Fixings & Tool Hire Ltd - 4 Year KPIs to Year End 31/03/07 104 Rotrex Group Ltd - 4 Year KPIs to Year End 30/04/08 105 RSD Tool Hire - 4 Year KPIs to Year End 30/04/08 106 South Hams Tool Hire - 4 Year KPIs to Year End 30/04/08 107 Speedy Hire PIc - 4 Year KPIs to Year End 30/04/08 107 Speedy Hire PIc - 4 Year KPIs to Year End 30/04/08 109 Supply U.K. Hire Shops Ltd - 4 Year KPIs to Year End 30/04/08 109 Supply U.K. Hire Shops Ltd - 4 Year KPIs to Year End 31/12/08 110 Tamworth Trade Supplies Ltd - 4 Year KPIs to Year End 31/12/08 110 Tool Services - 4 Year KPIs to Year End 31/12/08 113 Tool Shack - 4 Year KPIs to Year End 31/03/08 115 Traction Equipment Services - 4 Year KPIs to Year End 31/05/08 115 Traction Equipment Services - 4 Year KPIs to Year End 31/05/08 116 Trigon Tool Hire - 4 Year KPIs to Year End 31/03/08 118 Trig		98
R Lord & Co - 4 Year KPIs to Year End 30/04/09101Rapid Plant And Tool Hire - 4 Year KPIs to Year End 30/04/09102Readyhire Ltd - 4 Year KPIs to Year End 31/12/07103Rhino Fixings & Tool Hire Ltd - 4 Year KPIs to Year End 31/03/07104Rotrex Group Ltd - 4 Year KPIs to Year End 30/04/08105RSD Tool Hire - 4 Year KPIs to Year End 30/04/08106South Hams Tool Hire - 4 Year KPIs to Year End 30/04/08107Speedy Hire Plc - 4 Year KPIs to Year End 30/04/08107Speedy Hire Plc - 4 Year KPIs to Year End 30/04/08109Surrey Hire & Sales Ltd - 4 Year KPIs to Year End 29/02/08110Tamworth Trade Supplies Ltd - 4 Year KPIs to Year End 31/12/08111Thames Valley Hire Services Ltd - 4 Year KPIs to Year End 30/06/08112Tool Services - 4 Year KPIs to Year End 31/12/08113Tool Shack - 4 Year KPIs to Year End 31/12/08114Tool Shack - 4 Year KPIs to Year End 31/05/08115Traction Equipment Services - 4 Year KPIs to Year End 31/05/08117Transcast Plant Hire - 4 Year KPIs to Year End 31/05/08118Trigon Tool Hire - 4 Year KPIs to Year End 31/03/08119Turner Tool Hire - 4 Year KPIs to Year End 31/12/08120Universal Acceess & Power Plants Ltd - 4 Year KPIs to Year End 30/04/08121Watson Tool Hire & Diy Ltd - 4 Year KPIs to Year End 31/02/08121William Birch & Sons - 4 Year KPIs to Year End 31/12/08122William Birch & Sons - 4 Year KPIs to Year End 31/12/08123	Protier Ltd - 4 Year KPIs to Year End 30/06/08	99
Rapid Plant And Tool Hire - 4 Year KPls to Year End 30/04/09102Readyhire Ltd - 4 Year KPls to Year End 31/12/07103Rhino Fixings & Tool Hire Ltd - 4 Year KPls to Year End 31/03/07104Rotrex Group Ltd - 4 Year KPls to Year End 30/04/08105RSD Tool Hire - 4 Year KPls to Year End 30/04/08106South Hams Tool Hire - 4 Year KPls to Year End 30/04/08107Speedy Hire Plc - 4 Year KPls to Year End 30/04/08107Supply U.K. Hire Shops Ltd - 4 Year KPls to Year End 30/04/08109Surrey Hire & Sales Ltd - 4 Year KPls to Year End 30/04/08109Surrey Hire & Sales Ltd - 4 Year KPls to Year End 31/12/08110Tamworth Trade Supplies Ltd - 4 Year KPls to Year End 31/12/08111Thames Valley Hire Services Ltd - 4 Year KPls to Year End 30/06/08112Tool Services - 4 Year KPls to Year End 31/12/08113Tool Shack - 4 Year KPls to Year End 31/12/08114Tool-Time Ltd - 4 Year KPls to Year End 31/03/08115Traction Equipment Services - 4 Year KPls to Year End 31/05/08117Transcast Plant Hire - 4 Year KPls to Year End 31/03/08118Trigon Tool Hire - 4 Year KPls to Year End 31/03/08119Turner Tool Hire - 4 Year KPls to Year End 31/12/08120Universal Access & Power Plants Ltd - 4 Year KPls to Year End 30/04/08121Watson Tool Hire & Year KPls to Year End 31/12/08122William Birch & Sons - 4 Year KPls to Year End 31/12/08122William Birch & Sons - 4 Year KPls to Year End 31/12/08123	R K Services Ltd - 4 Year KPIs to Year End 31/03/08	100
Readyhire Ltd - 4 Year KPIs to Year End 31/12/07103Rhino Fixings & Tool Hire Ltd - 4 Year KPIs to Year End 31/03/07104Rotrex Group Ltd - 4 Year KPIs to Year End 30/04/08105RSD Tool Hire - 4 Year KPIs to Year End 30/06/08106South Hams Tool Hire - 4 Year KPIs to Year End 30/04/08107Speedy Hire Plc - 4 Year KPIs to Year End 31/03/09108Supply U.K. Hire Shops Ltd - 4 Year KPIs to Year End 30/04/08109Surrey Hire & Sales Ltd - 4 Year KPIs to Year End 30/04/08109Surrey Hire & Sales Ltd - 4 Year KPIs to Year End 30/04/08110Tamworth Trade Supplies Ltd - 4 Year KPIs to Year End 30/06/08111Thames Valley Hire Services Ltd - 4 Year KPIs to Year End 31/12/08113Tool Services - 4 Year KPIs to Year End 31/12/08114Tool-Time Ltd - 4 Year KPIs to Year End 31/05/08115Traction Equipment Services - 4 Year KPIs to Year End 31/05/08117Transcast Plant Hire - 4 Year KPIs to Year End 31/03/08118Trigon Tool Hire - 4 Year KPIs to Year End 31/03/08119Turner Tool Hire - 4 Year KPIs to Year End 31/03/08112Vatson Tool Hire & Year KPIs to Year End 31/12/08120Universal Access & Power Plants Ltd - 4 Year KPIs to Year End 30/04/08121Watson Tool Hire & Diy Ltd - 4 Year KPIs to Year End 31/12/08122William Birch & Sons - 4 Year KPIs to Year End 31/12/08123	R Lord & Co - 4 Year KPIs to Year End 30/04/09	101
Rhino Fixings & Tool Hire Ltd - 4 Year KPIs to Year End 31/03/07104Rotrex Group Ltd - 4 Year KPIs to Year End 30/04/08105RSD Tool Hire - 4 Year KPIs to Year End 30/06/08106South Hams Tool Hire - 4 Year KPIs to Year End 30/04/08107Speedy Hire Plc - 4 Year KPIs to Year End 31/03/09108Supply U.K. Hire Shops Ltd - 4 Year KPIs to Year End 29/02/08100Surrey Hire & Sales Ltd - 4 Year KPIs to Year End 29/02/08110Tamworth Trade Supplies Ltd - 4 Year KPIs to Year End 31/12/08111Thames Valley Hire Services Ltd - 4 Year KPIs to Year End 30/06/08112Tool Services - 4 Year KPIs to Year End 31/12/08113Tool Shack - 4 Year KPIs to Year End 31/12/08114Tool-Time Ltd - 4 Year KPIs to Year End 31/05/08115Tractoin Equipment Services - 4 Year KPIs to Year End 31/05/08118Trigon Tool Hire - 4 Year KPIs to Year End 31/03/08119Turner Tool Hire - 4 Year KPIs to Year End 31/03/08119Turner Tool Hire - 4 Year KPIs to Year End 31/12/08120Universal Access & Power Plants Ltd - 4 Year KPIs to Year End 30/04/08121Watson Tool Hire & Diy Ltd - 4 Year KPIs to Year End 31/12/08122William Birch & Sons - 4 Year KPIs to Year End 31/12/08123	Rapid Plant And Tool Hire - 4 Year KPIs to Year End 30/04/09	102
Rotrex Group Ltd - 4 Year KPIs to Year End 30/04/08105RSD Tool Hire - 4 Year KPIs to Year End 30/06/08106South Hams Tool Hire - 4 Year KPIs to Year End 30/04/08107Speedy Hire Plc - 4 Year KPIs to Year End 31/03/09108Supply U.K. Hire Shops Ltd - 4 Year KPIs to Year End 29/02/08109Surrey Hire & Sales Ltd - 4 Year KPIs to Year End 29/02/08110Tamworth Trade Supplies Ltd - 4 Year KPIs to Year End 31/12/08111Thames Valley Hire Services Ltd - 4 Year KPIs to Year End 30/06/08112Tool Services - 4 Year KPIs to Year End 31/12/08113Tool Shack - 4 Year KPIs to Year End 31/12/08114Tool-Time Ltd - 4 Year KPIs to Year End 31/03/08115Traction Equipment Services - 4 Year KPIs to Year End 31/05/08117Transcast Plant Hire - 4 Year KPIs to Year End 31/03/08119Turner Tool Hire - 4 Year KPIs to Year End 31/03/08119Turner Tool Hire - 4 Year KPIs to Year End 31/12/08120Universal Access & Power Plants Ltd - 4 Year KPIs to Year End 30/04/08121Watson Tool Hire & Diy Ltd - 4 Year KPIs to Year End 31/12/08122William Birch & Sons - 4 Year KPIs to Year End 31/12/08123	Readyhire Ltd - 4 Year KPIs to Year End 31/12/07	103
RSD Tool Hire - 4 Year KPIs to Year End 30/06/08 106 South Hams Tool Hire - 4 Year KPIs to Year End 30/04/08 107 Speedy Hire Plc - 4 Year KPIs to Year End 31/03/09 108 Supply U.K. Hire Shops Ltd - 4 Year KPIs to Year End 30/04/08 109 Surrey Hire & Sales Ltd - 4 Year KPIs to Year End 29/02/08 110 Tamworth Trade Supplies Ltd - 4 Year KPIs to Year End 31/12/08 111 Thames Valley Hire Services Ltd - 4 Year KPIs to Year End 31/12/08 112 Tool Services - 4 Year KPIs to Year End 31/12/08 113 Tool Shack - 4 Year KPIs to Year End 30/11/08 115 Traction Equipment Services - 4 Year KPIs to Year End 31/05/08 117 Transcast Plant Hire - 4 Year KPIs to Year End 31/03/08 119 Turner Tool Hire - 4 Year KPIs to Year End 31/12/08 120 Universal Access & Power Plants Ltd - 4 Year KPIs to Year End 30/04/08 121 Watson Tool Hire & Diy Ltd - 4 Year KPIs to Year End 31/12/08 122 William Birch & Sons - 4 Year KPIs to Year End 31/12/08 122	Rhino Fixings & Tool Hire Ltd - 4 Year KPIs to Year End 31/03/07	104
South Hams Tool Hire - 4 Year KPIs to Year End 30/04/08107Speedy Hire PIc - 4 Year KPIs to Year End 31/03/09108Supply U.K. Hire Shops Ltd - 4 Year KPIs to Year End 30/04/08109Surrey Hire & Sales Ltd - 4 Year KPIs to Year End 29/02/08110Tamworth Trade Supplies Ltd - 4 Year KPIs to Year End 31/12/08111Thames Valley Hire Services Ltd - 4 Year KPIs to Year End 31/12/08112Tool Services - 4 Year KPIs to Year End 31/12/08113Tool Shack - 4 Year KPIs to Year End 31/12/08114Tool-Time Ltd - 4 Year KPIs to Year End 31/108115Traction Equipment Services - 4 Year KPIs to Year End 31/05/08117Transcast Plant Hire - 4 Year KPIs to Year End 31/03/08118Trigon Tool Hire - 4 Year KPIs to Year End 31/12/08120Universal Access & Power Plants Ltd - 4 Year KPIs to Year End 30/04/08121Watson Tool Hire & Diy Ltd - 4 Year KPIs to Year End 31/12/08122William Birch & Sons - 4 Year KPIs to Year End 31/12/08123	Rotrex Group Ltd - 4 Year KPIs to Year End 30/04/08	105
Speedy Hire Plc - 4 Year KPls to Year End 31/03/09108Supply U.K. Hire Shops Ltd - 4 Year KPls to Year End 30/04/08109Surrey Hire & Sales Ltd - 4 Year KPls to Year End 29/02/08110Tamworth Trade Supplies Ltd - 4 Year KPls to Year End 31/12/08111Thames Valley Hire Services Ltd - 4 Year KPls to Year End 30/06/08112Tool Services - 4 Year KPls to Year End 31/12/08113Tool Shack - 4 Year KPls to Year End 31/12/08114Tool-Time Ltd - 4 Year KPls to Year End 31/12/08115Traction Equipment Services - 4 Year KPls to Year End 31/05/08117Transcast Plant Hire - 4 Year KPls to Year End 31/03/08118Trigon Tool Hire - 4 Year KPls to Year End 31/12/08120Universal Access & Power Plants Ltd - 4 Year KPls to Year End 30/04/08121Watson Tool Hire & Diy Ltd - 4 Year KPls to Year End 31/12/08122William Birch & Sons - 4 Year KPls to Year End 31/12/08123	RSD Tool Hire - 4 Year KPIs to Year End 30/06/08	106
Supply U.K. Hire Shops Ltd - 4 Year KPIs to Year End 30/04/08109Surrey Hire & Sales Ltd - 4 Year KPIs to Year End 29/02/08110Tamworth Trade Supplies Ltd - 4 Year KPIs to Year End 31/12/08111Thames Valley Hire Services Ltd - 4 Year KPIs to Year End 30/06/08112Tool Services - 4 Year KPIs to Year End 31/12/08113Tool Shack - 4 Year KPIs to Year End 31/12/08114Tool-Time Ltd - 4 Year KPIs to Year End 30/11/08115Traction Equipment Services - 4 Year KPIs to Year End 31/05/08117Transcast Plant Hire - 4 Year KPIs to Year End 31/03/08118Trigon Tool Hire - 4 Year KPIs to Year End 31/08/08119Turner Tool Hire - 4 Year KPIs to Year End 31/12/08120Universal Access & Power Plants Ltd - 4 Year KPIs to Year End 30/04/08121Watson Tool Hire & Diy Ltd - 4 Year KPIs to Year End 31/12/08122William Birch & Sons - 4 Year KPIs to Year End 31/12/08123		107
Surrey Hire & Sales Ltd - 4 Year KPIs to Year End 29/02/08110Tamworth Trade Supplies Ltd - 4 Year KPIs to Year End 31/12/08111Thames Valley Hire Services Ltd - 4 Year KPIs to Year End 30/06/08112Tool Services - 4 Year KPIs to Year End 31/12/08113Tool Shack - 4 Year KPIs to Year End 31/12/08114Tool-Time Ltd - 4 Year KPIs to Year End 30/11/08115Traction Equipment Services - 4 Year KPIs to Year End 31/05/08117Transcast Plant Hire - 4 Year KPIs to Year End 31/03/08118Trigon Tool Hire - 4 Year KPIs to Year End 31/08/08119Turner Tool Hire - 4 Year KPIs to Year End 31/12/08120Universal Access & Power Plants Ltd - 4 Year KPIs to Year End 30/04/08121Watson Tool Hire & Diy Ltd - 4 Year KPIs to Year End 31/12/08122William Birch & Sons - 4 Year KPIs to Year End 31/12/08123	Speedy Hire Plc - 4 Year KPIs to Year End 31/03/09	108
Tamworth Trade Supplies Ltd - 4 Year KPIs to Year End 31/12/08111Thames Valley Hire Services Ltd - 4 Year KPIs to Year End 30/06/08112Tool Services - 4 Year KPIs to Year End 31/12/08113Tool Shack - 4 Year KPIs to Year End 31/12/08114Tool-Time Ltd - 4 Year KPIs to Year End 30/11/08115Traction Equipment Services - 4 Year KPIs to Year End 31/05/08117Transcast Plant Hire - 4 Year KPIs to Year End 31/03/08118Trigon Tool Hire - 4 Year KPIs to Year End 31/08/08119Turner Tool Hire - 4 Year KPIs to Year End 31/12/08120Universal Access & Power Plants Ltd - 4 Year KPIs to Year End 30/04/08121Watson Tool Hire & Diy Ltd - 4 Year KPIs to Year End 31/12/08122William Birch & Sons - 4 Year KPIs to Year End 31/12/08123	Supply U.K. Hire Shops Ltd - 4 Year KPIs to Year End 30/04/08	109
Thames Valley Hire Services Ltd - 4 Year KPIs to Year End 30/06/08112Tool Services - 4 Year KPIs to Year End 31/12/08113Tool Shack - 4 Year KPIs to Year End 31/12/08114Tool-Time Ltd - 4 Year KPIs to Year End 30/11/08115Traction Equipment Services - 4 Year KPIs to Year End 31/05/08117Transcast Plant Hire - 4 Year KPIs to Year End 31/08/08119Turner Tool Hire - 4 Year KPIs to Year End 31/12/08120Universal Access & Power Plants Ltd - 4 Year KPIs to Year End 30/04/08121Watson Tool Hire & Diy Ltd - 4 Year KPIs to Year End 31/12/08122William Birch & Sons - 4 Year KPIs to Year End 31/12/08123		110
Tool Services - 4 Year KPIs to Year End 31/12/08113Tool Shack - 4 Year KPIs to Year End 31/12/08114Tool-Time Ltd - 4 Year KPIs to Year End 30/11/08115Traction Equipment Services - 4 Year KPIs to Year End 31/05/08117Transcast Plant Hire - 4 Year KPIs to Year End 31/03/08118Trigon Tool Hire - 4 Year KPIs to Year End 31/08/08119Turner Tool Hire - 4 Year KPIs to Year End 31/12/08120Universal Access & Power Plants Ltd - 4 Year KPIs to Year End 30/04/08121Watson Tool Hire & Diy Ltd - 4 Year KPIs to Year End 31/12/08122William Birch & Sons - 4 Year KPIs to Year End 31/12/08123	Tamworth Trade Supplies Ltd - 4 Year KPIs to Year End 31/12/08	111
Tool Shack - 4 Year KPIs to Year End 31/12/08114Tool-Time Ltd - 4 Year KPIs to Year End 30/11/08115Traction Equipment Services - 4 Year KPIs to Year End 31/05/08117Transcast Plant Hire - 4 Year KPIs to Year End 31/03/08118Trigon Tool Hire - 4 Year KPIs to Year End 31/08/08119Turner Tool Hire - 4 Year KPIs to Year End 31/12/08120Universal Access & Power Plants Ltd - 4 Year KPIs to Year End 30/04/08121Watson Tool Hire & Diy Ltd - 4 Year KPIs to Year End 31/12/08122William Birch & Sons - 4 Year KPIs to Year End 31/12/08123		
Tool-Time Ltd - 4 Year KPIs to Year End 30/11/08115Traction Equipment Services - 4 Year KPIs to Year End 31/05/08117Transcast Plant Hire - 4 Year KPIs to Year End 31/03/08118Trigon Tool Hire - 4 Year KPIs to Year End 31/08/08119Turner Tool Hire - 4 Year KPIs to Year End 31/12/08120Universal Access & Power Plants Ltd - 4 Year KPIs to Year End 30/04/08121Watson Tool Hire & Diy Ltd - 4 Year KPIs to Year End 31/12/08122William Birch & Sons - 4 Year KPIs to Year End 31/12/08123		
Traction Equipment Services - 4 Year KPIs to Year End 31/05/08117Transcast Plant Hire - 4 Year KPIs to Year End 31/03/08118Trigon Tool Hire - 4 Year KPIs to Year End 31/08/08119Turner Tool Hire - 4 Year KPIs to Year End 31/12/08120Universal Access & Power Plants Ltd - 4 Year KPIs to Year End 30/04/08121Watson Tool Hire & Diy Ltd - 4 Year KPIs to Year End 31/12/08122William Birch & Sons - 4 Year KPIs to Year End 31/12/08123		
Transcast Plant Hire - 4 Year KPIs to Year End 31/03/08118Trigon Tool Hire - 4 Year KPIs to Year End 31/08/08119Turner Tool Hire - 4 Year KPIs to Year End 31/12/08120Universal Access & Power Plants Ltd - 4 Year KPIs to Year End 30/04/08121Watson Tool Hire & Diy Ltd - 4 Year KPIs to Year End 31/12/08122William Birch & Sons - 4 Year KPIs to Year End 31/12/08123		
Trigon Tool Hire - 4 Year KPIs to Year End 31/08/08119Turner Tool Hire - 4 Year KPIs to Year End 31/12/08120Universal Access & Power Plants Ltd - 4 Year KPIs to Year End 30/04/08121Watson Tool Hire & Diy Ltd - 4 Year KPIs to Year End 31/12/08122William Birch & Sons - 4 Year KPIs to Year End 31/12/08123		
Turner Tool Hire - 4 Year KPIs to Year End 31/12/08120Universal Access & Power Plants Ltd - 4 Year KPIs to Year End 30/04/08121Watson Tool Hire & Diy Ltd - 4 Year KPIs to Year End 31/12/08122William Birch & Sons - 4 Year KPIs to Year End 31/12/08123		
Universal Access & Power Plants Ltd - 4 Year KPIs to Year End 30/04/08121Watson Tool Hire & Diy Ltd - 4 Year KPIs to Year End 31/12/08122William Birch & Sons - 4 Year KPIs to Year End 31/12/08123		
Watson Tool Hire & Diy Ltd - 4 Year KPIs to Year End 31/12/08122William Birch & Sons - 4 Year KPIs to Year End 31/12/08123		
William Birch & Sons - 4 Year KPIs to Year End 31/12/08123		
A = 1001 a manil mile L(0 - 4 Teal Amis (0 Teal En(0.51/12/07)) 124		
	A L TOUL & FIGHT HITE LLU - 4 TEGE AFIS TO TEGE ETU $31/12/07$	124



This report reflects MTW Research's independent view of the market which may differ from other third party views. Whilst we try to ensure that our reports are an accurate depiction of their respective markets, it must be emphasised that the figures and comment contained therein are estimates based on a mix of primary and secondary research, and should therefore be treated as such.

Terms & Conditions of Use

The information contained within this report remains the copyright of MTW Research. Subject to these Terms and Conditions (this "Agreement"), MTW Research ("we", "our", "us") makes available this publication and data or information contained therein (the "Report"). Your use of this report constitutes your acknowledgment and assent to be bound by this Agreement.

Permitted Use, Limitations on Use

You may access purchased Reports only as required to view the Reports for your individual use, and may print/copy a purchased Report once for your use. You may copy extracts from purchased Reports onto your own documents, provided that all citations are attributed to "MTW Research", and are for internal use only. You may not republish, resell or redistribute any Report, or do anything else with any Report, which is not specifically permitted in this Agreement. You may not reproduce, store in a retrieval system or transmit by any means, electronic or mechanical, any report without the prior permission of MTW Research.

Limitation of Liability

You are entirely liable for activities conducted by you or anyone else in connection with your use of the Report. We take no responsibility for any incorrect information supplied to us during the research process. Market information is based on telephone interviews and secondary sources whose accuracy we cannot guarantee. You acknowledge when ordering that MTW Research Reports are for your internal use and not for general publication or disclosure to third parties, unless otherwise agreed. Neither MTW Research nor any of its affiliates, owners, employees or other representatives will be liable for damages arising out of or in connection with the use of the Report or the information, content, materials or products included in the Report. This is a comprehensive limitation of liability that applies to all damages of any kind, including (without limitation) compensatory, direct, indirect or consequential damages, loss of data, income or profit, loss of or damage to property and claims of third parties.

Applicable Law

This Agreement will be governed by and construed in accordance with the laws of England and Wales without giving effect to the principles of conflict of laws thereof, and to the extent permitted by applicable law, you consent to the jurisdiction of courts situated in England and Wales in any action arising under this agreement.

Intellectual Property Rights

You acknowledge that legal and beneficial interest in Intellectual Property Rights in connection with the Report belong to us. This includes all Intellectual Property Rights in any Material. You have no rights in or to the Report and you may not use any Material other than as permitted under this Agreement. We grant you a non-exclusive, non-transferable licence to use the Intellectual Property Rights referred to above solely for the use of Material as permitted under this agreement.

Companies Included

Whilst MTW endeavour to ensure that the majority of the major companies active in the market with which this report is concerned are included, it should be noted that the list of companies included in this report is not exhaustive and the inclusion or otherwise of a company in this report does not necessarily indicate, nor should be interpreted as, a company's relevance or otherwise in a particular market. Whilst we endeavour to attain high levels of accuracy, it should be borne in mind that the rankings and other information provided within this report contain an element of estimation, should be regarded as such and treated with a degree of caution.

Estimates Provided

In order to enable benchmarking, competitor analysis and facilitate further market research, MTW have provided estimates for turnover, profit before tax and number of employees for small, medium sized and other companies who are not obliged to submit this information to Companies House. As such, in the interests of clarity, all data relating to turnover, profit and number of employees provided in this report should be regarded as independent estimates by MTW. Whilst we endeavour to attain high levels of accuracy with these estimates, they may not reflect the actual figures of a company and should therefore be treated with caution.

1. Introduction to Rank & Profile Reports

MTW Research Rank and Profile reports are designed to provide the reader with an independent, comprehensive overview of the current and recent trading conditions and potential sales leads within their respective markets in an easy to use and easy to disseminate format.

Based on actual sales returns which provide higher confidence levels and researched by market research professionals, MTW's Rank and Profile reports represent an excellent tool on which to base further strategic or operational decision making, develop sales, or can simply be used to gain a greater understanding of the current and future performance of an industry.

This report enables the reader to undertake

Fast and Effective Company & Industry Analysis

With the report providing an Industry Overview with industry sales totals, sales averages and forecasts to 2012; Ranking section; and a more detailed Profile section, the depth and range of analysis provides a comprehensive overview of the market's performance and estimated ranking for each company included in the report. Each company has a 1 page profile with key financial indicators, providing crucial company analysis on which to base further research and strategic decision making or develop relevant sales leads.

• Market Size & Trends for Sales & Industry Value to 2013

Industry trends, market size and performance for revenue and industry value is provided from 2004 through to 2013 – based on primary research & actual sales returns, enabling a fast and accurate understanding of key industry trends and likely future prospects, facilitating sales and marketing planning.

Identify & Target the Most Relevant Sales Leads

The report identifies the key players in the industry, and ranks them by sales, profitability and a number of other key performance indicators, enabling you to quickly identify and target the most relevant and best performing companies in the industry. The additional contact name and mailing details for each company provide the key to quickly increasing sales leads in this industry.

• Benchmark & Monitor a Company's Performance against the Industry.

4 years of the most recent accounts available, supported by our own estimates, is supplied for each company enabling the reader to understand the position of any company in the market and gauge its market share and performance against competitors in recent years.

Turnover & Profit Estimates for Every Company

MTW reports are unique in that we have provided an estimate for turnover and profit ranking for every company listed, enabling the reader to gauge market share of smaller and medium sized businesses, as well as the larger companies.

• Monitor The Market Leaders' Performance.

Key financial data are provided for every company listed for the last 4 years, enabling the reader to quickly and effectively track a company's performance in recent years, providing an excellent foundation on which to base further SWOT analysis to provide a comprehensive review of your competitive environment.

• A Company Listing More Relevant to Your Market

MTW Research have been researching and writing market reports in these sectors since 1999 and as such we are able to develop a company listing which is more relevant to your chosen market, saving you time and money.

Save Your Company's Time & Money

MTW's *Rank & Profile* reports represent excellent value for money and don't bombard you with irrelevant financial data, they are designed to enable you to engage in fast and effective market and competitor analysis. We focus on providing what's important in an easy to reference and use format.

2. UK Tool Hire Market

2.1 Introduction to this Rank & Profile Report

In order to offer a comprehensive and easy to use marketing tool, this report includes:-

Tool Hire Industry Overview 2004-2013

Overview of the industry's performance 2004-2009 and forecasts to 2013, including:-Total Industry Sales Turnover 2004-2013 & Key Trends

Market Share by Growing, Declining & Static Sales Companies in 2009

Market Share Mix by Employee Numbers, Turnover Size, Geography, Age in 2009

Market Mix for Credit Worthiness & Ratings in 2009

Total Industry Profitability, Assets & Liabilities, Net Worth

Average Tool Hire Industry Performance 2004-2013

A Profile of the 'Average' Tool Hire company, enabling effective and fast comparisons:-

Average Tool Hire Company Market Revenue 2004-2013

Average Company Profit Levels 2004-2013

Average Assets & Liabilities 2004-2013

Average Net Worth 2004-2013

Average Value of Sales per Employee 2004-2013

Tool Hire Market Ranking

Provided for the leading companies in tabular format:-

By Turnover & Individul Sales Revenue Estimates for 2008

By Profit

By Total, Combined Assets

By Net Worth

By Number of Employees

Company Profile & Sales Leads

Financial data and estimates provided for the last 4 years of trading for every company:-

Turnover & Profit estimates for every company listed for 2008 (even if not reported officially) Working Capital (i.e. Cash Available).

working Capital (I.e. Cash Available),

Sales & Profit Per Employee (where reported)

Debtors Value (i.e. money owed to company each year over the last 4 years)

Fixed Assets (e.g value of land, buildings, vehicles, equipment etc)

Current Assets (i.e cash & other assets to be sold within 1 year)

Current Liabilities (i.e debts or obligations due in 1 year)

Long Term Liabilities (i.e debts or obligations which extend beyond 1 year)

Net Worth (i.e total assets less total liabilities)

Company's Principal Activities

Full Registered Address & Postcode

Incorporation Date

Ultimate Holding Company & Parent Company (if applicable)

Number of Employees (estimates given where no data exists from Companies House)

Senior Decision Maker / Director Contact Name

Also provided as part of the "Ultimate Pack" is a comprehensive multi-use mailing and telemarketing list with comprehensive financial spreadsheet including 4 years key financial data for the industry .

2.2 Tool Hire Industry Competitor Listing

The following table provides a listing of the companies which are included, and for the purposes of this report, defined as 'the market'.

Figure 1: Tool Hire Company Listing

A1 Tool & Plant Hire Ltd Access Plant Hire & Sales Ltd Ace Line Plant Ltd Acorn Hire Centre Acorn Plant & Tool Hire Ltd Armec Ltd Ashtead Plant Hire Company Ltd Aston Tools Banson Tool Hire Ltd Beaver Tool Hire Ltd Brandon Hire Plc Bulldog Tool & Plant Hire Ltd Can-Do Hire Centres Castle Tool Hire CCF Plant Hire Ltd Champion Hire Crusader Hire UK Ltd D & M Hire & Sales Ltd D M Plant & Tools Ltd Direct Hire & Sales Ltd Dormer Plant Hire Double C Hire And Repair Ltd Express Tool Hire Ltd Fakenham Tool & Equipment Hire Ltd Penrhyn Hire Gap Group Ltd Gem Tool Hire & Sales Ltd

H 4 Hire Ltd Harborough Tool Hire Hedon Hire Ltd Hewden Stuart Plc Hire 1 (South West) Limited Hire Station Ltd Hirepoint Ltd HSS Hire Service Group Ltd Inverclyde Tool Hire Ltd Jewson Hire Point JG Martin Plant Hire K N Tools Ltd Kingsbridge Hire Centre Ltd Kougar Tool Hire Ltd Kursaal Tool Hire Ladder Hire Ltd Latimer Equipment Services Marchstream Tool Hire Ltd Mid Devon Hire I td Moat Plant Hire & Sales Ltd North East Hire Ltd P & G Watson Ltd Pennine Tool Hire Ltd Power Supply Ltd Premier Tool Hire & Sales Ltd Protier Ltd **R K Services Ltd** R Lord & Co Radstock Mini Digger Hire Ltd Rapid Plant And Tool Hire Readyhire Ltd Rhino Fixings & Tool Hire Ltd Rotrex Group Ltd Rsd Tool Hire South Hams Tool Hire Speedy Hire Plc Surrey Hire & Sales Ltd Tamworth Trade Supplies Ltd Thames Valley Hire Services Ltd Tool Services Tool Shack Tool-Time Ltd TP Hire / Keyline Tool Hire / Toolmart **Traction Equipment Services** Transcast Plant Hire Trigon Tool Hire Turner Tool Hire Universal Access & Power Plants Ltd Watson Tool Hire & Diy Ltd William Birch & Sons X L Tool & Plant Hire Ltd

Source: MTW Research

In 2009, the UK Tool Hire market is currently estimated to be worth around £xx billion, reflecting a relatively substantial decline in industry value over the last 12 months, albeit a somewhat smaller fall than was feared during early 2009. The above companies are estimated to account for around 90% of the industry by value in 2009, with a combined revenue of just over £xx billion.

In 2009, there are around xxx individual tool hire companies active in the UK, though the industry remains particularly consolidated in value terms with acquisitive trends in the industry continuing. This report reviews the performance of these companies, defined as 'the tool hire market', since 2004 and identifies likely future prospects to 2013 alongside company rankings and profiles.

Following a period of healthy performance in recent years, the tool hire industry has experienced a more challenging environment over the last year, as construction output and demand from a number of key end use sectors slowed dramatically during late 2008 and into 2009. As we forecasted in our last report in 2008, the industry has taken dramatic steps over the last 12 months in terms of xxxx and xxxxxx, in addition to a rapid xxxxxxxxxx in new xxxxxxxxx xxxxxxxx, with a xxxxxxx xxxxxxxx xxxxxxx revenue and xxxxxx xxxxxxxx xxxxxxx likely in the near term.

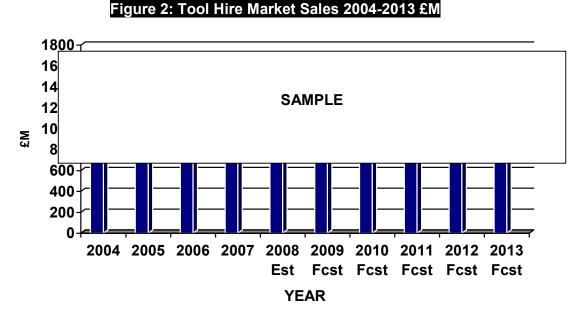
This quantitative report is based principally on company sales returns and balance sheets, supported where appropriate by additional primary research, secondary data and our own estimates based on background experience.

2.3 Tool Hire Market Performance 2004-2013

The following section reviews the overall, combined performance of the selected Tool Hire companies in terms of sales revenue, profit, assets, liabilities and net worth since 2004 and provides forecasts to 2013.

2.3.1 Tool Hire Market Sales Revenue 2004-2013

The following table illustrates the performance of the Tool Hire market in terms of combined sales revenues between 2004 and 2009 and forecasts to 2013:-



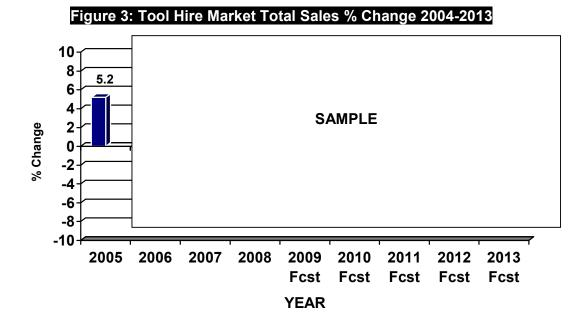
Source: MTW Research / Company Financials


The above chart illustrates our estimates of the sales performance of the Tool Hire market, based on actual sales returns. It should be noted that the above includes all activity by the companies, which may include an element of activity outside the scope of core market activity, such as plant hire and consumable sales.

		-
As illus		ol Hire
compa		% since 2004.
This re		ith Tool Hire
compa		construction
activity		and Q3 2008,
reflecti		nestic and
trade e		
	SAMPLE	
During		icies by the
leading		k of activity
within		ess confidence
fell rap		hg activity
slowed		es and
subsed		nce &
improv		ity in key end
use ma		_ly impacted
demand for tool hire.		

-	© MTW Research 2009	-
Following th		onstruction
activity duri		increasingly
dependent		ere was
some optim		bve not
move'; with		shment
activity has		erms of the
overall ecor		der of
2009, partic		mained in
recession d	SAMPLE	
1000351011 0		
Nevertheles		l base rate
at 0.5% since		n August
and 0.9% in		economic
		nd to what
commentate		
extent the d		
will stimulat		seen. With
banks seen		μg
substantiall		
Trade sour		banks
continue to		conflict with
the ability to		ebt and risk,
the lack of a		economy.
This lack of		
the near ter		h projects in ht
announcem		ring the
third quarte		
Nevertheles		bl hire
market with		ustry
revenue. G		confidence,
smaller sca		coming
months rath		B.
monuis rau		р.
Although co		badly as
some other		de building
and home i		ind the
market beca		
The impost		huarda waa
The impact		hwards was
exacerbate		i. Above
inflationary		y, in turn
leading to r		that until
September		paining
further pace		is borrowing
was sought		
With the cu		pparently
underway, t		the Olympic
construction		likely to
rapidly decl		overnment
on supporti		hasing,
indications		rm, thereby
	y reducing large scale construction activity.	

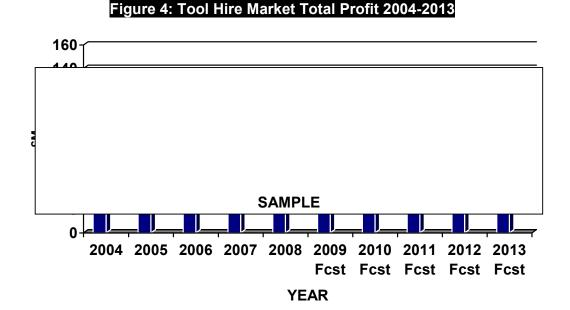
The annual change in sales revenue in the Tool Hire market is illustrated in the following chart:-






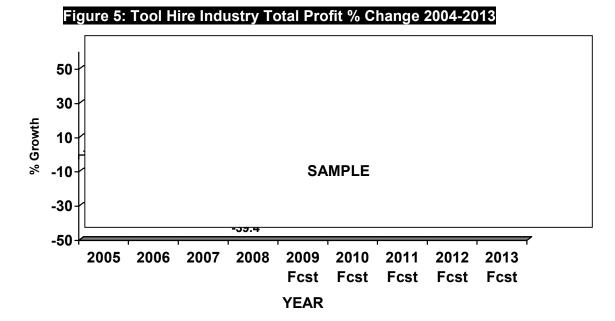
2.3.2 Tool Hire Market Profit 2004-2013


The following table illustrates the performance of the Tool Hire market in terms of profitability between 2004 and 2009 and provides forecasts to 2013:-





The level of annual profit growth is illustrated in the following chart:-






increasingly over-riding characteristic of the industry.

2.3.3 Tool Hire Market Assets 2004-2013

The following table illustrates the Tool Hire market in terms of current and fixed assets between 2004 and 2009 and forecasts to 2013:-

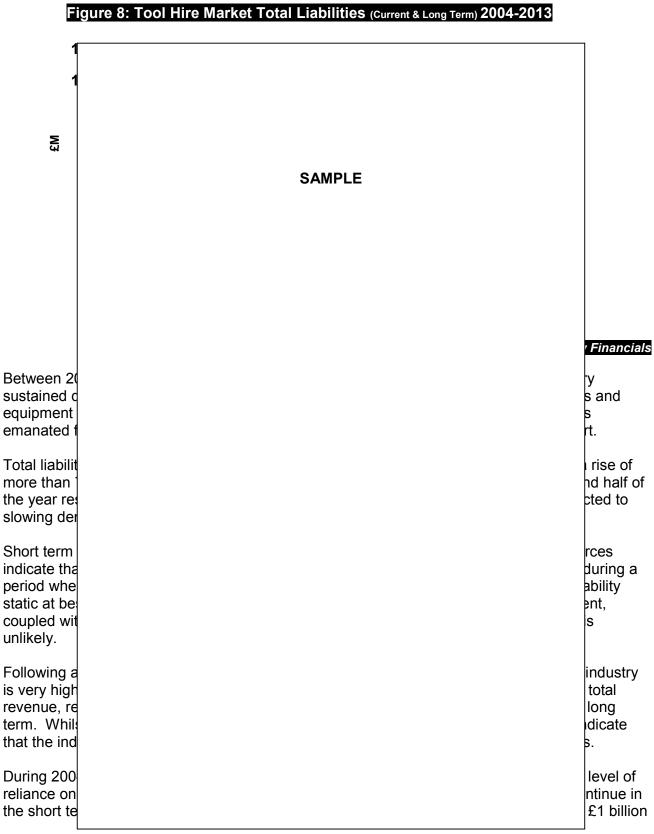


TW Bassarah 2000

tools and e	© MIW Research 2009 auinment_preferring instead to hire_providing further stimulus for the industr	v Bv
2011, with		further
assisted by		
The percer chart:-		ing
	SAMPLE	
		[,] Financials
The chart il		d by a
decline of 2 following a		of 2008, tool hire
resulted in		ith a
rapid declir		lassets
are forecas		quarters 2009.
of the year,		2009.
With busine		t,
indications		less
willing to in there is like		this, ity
returns, alb		to rise by
just under 2		
A tentative		2
optimism fo		th
inflation like		011.
By 2011		ol hire
By 2011, ai industry, pa		wth, with
total asset		
profitability		sets and
by 2012 for		nd micro
environmer		

2.3.4 Tool Hire Market Liabilities 2004-2013

The following table illustrates the Tool Hire market in terms of current and long term liabilities between 2004 and 2009 and forecasts to 2013:-



· · · · · · · · · · · · · · · · · · ·	© MTW Research 2003	۱.
in the medi		d
measures v		
Sources in		ustry at
present, the		at
around 73%		at
-		
The followi	SAMPLE	2004 and
forecasts to		
Jge		
Jar		
% Change		
%		
		[,] Financials
As illustrate		wing
during 200		dustry
has typicall		ey trend
ended durir		
Leitere		1 .1 .
Indications		de-
leveraging		hd
increase ef		6, with a
further decl		
The chart d		eplicated
in the short		eclining
profitability.		debt
taken by th		eluctance
by UK bank		ch'.
Given the h		ations of
the financia		o longer
term. Sour		enditure
through cur		he high
levels of de		annual
growth of 1		han
wholly fund	· · ·	
		18

The followin 2004 and 2	SAMPLE	tween
£M		
		[,] Financials
The net val contraction 2008 onwa		g a om mid
The rapid c economic s industry's n this decline both curren		as the the uch of g, with
Sources su 2009, with of the UK to		nder of net worth
During 201 rising by ar returns. Ar stimulating divestment the longer t		stry worth le growth s e toward growth in
Given these year growth conditions a		erm, full ding
The percen following ch		the

2.3.5 Tool Hire Market Net Worth 2004-2013

Figure 11: Tool Hire Market Total Net Worth % Change 2004-2013

% Growth	SAMPLE	
As illustrate this has tra revenue is over the sa		f <i>inancials</i> 007, and industry 147%
As the above experiencir net worth is forecasts for casts for cast		his dip in timistic
As such, ou overall valu scenario in should und		owth in buoyant ctors
Overall, fut as to wheth economic c substantial factors ofte profitability particularly		e concern prsening e nental lort term, ribed as


2.4 Tool Hire Industry Trend Indicators

The following section represents the findings of MTW's analysis of the £xx billion, UK Tool Hire industry based on primary research and quantitative statistics. The following data is based on representative samples from the total tool hire industry, which is currently estimated to include around xxx individual companies. Confidence levels for the following data are calculated at a level of 99%(+/-7%) in volume terms.

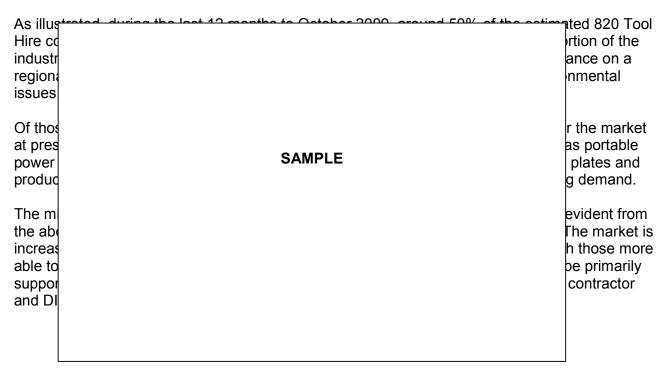
2.4.1 Tool Hire Industry Market Share by Growth, Decline & Static Sales

The following chart illustrates the performance of the UK Tool Hire market during the last 12 months to October 2009 in terms of revenue performance:-

Figure 12: Tool Hire Industry – Market Share by 12 Month Sales Performance



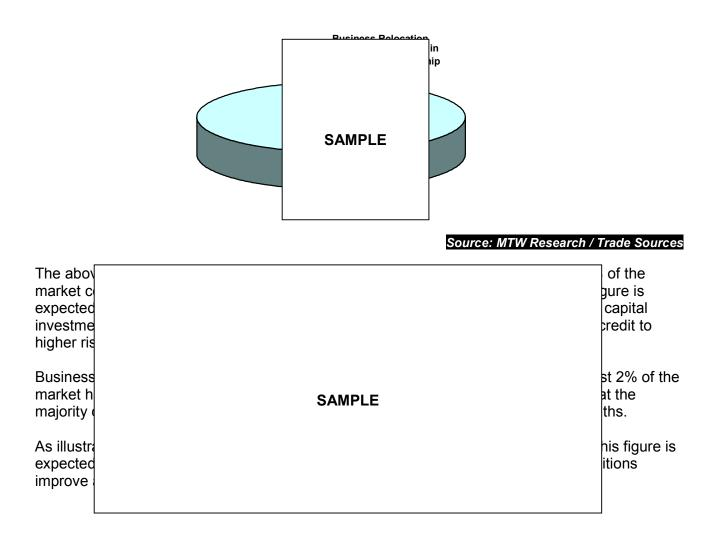
Source: MTW Research / Company Accounts



2.4.2 Tool Hire Industry – Structural Changes Over Last 12 Months

The number of new entrants, ownership change and businesses relocating are key indicators of an industry's fundamental health and level of optimism. The following chart illustrates how the structure of the UK Tool Hire market has changed during the last 12 months to October 2009:-

Figure 13: Tool Hire Industry – Market Share by 12 Month Structural Change by Volume

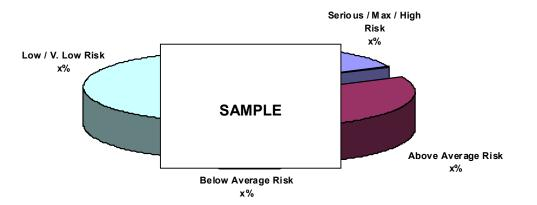


2.4.3 UK Tool Hire Industry – Volume Market Share by Risk Rating 2009


The credit rating applied to companies also provides a crucial indicator as to an organisation's performance and underlying health. When combined with other companies, credit ratings also offer an effective insight into the fundamentals of a market.

The following chart illustrates the credit ratings for the Tool Hire market as at October 2009:-

Figure 14: Tool Hire Industry Structure– Market Share by Credit Rating by Volume 2009




Source: MTW Research / Trade Sources



© MTW Research 2009 2.4.4 Tool Hire Market Structure –Share by Geographical Region 2009

The UK Tool Hire market is well represented in all areas of the UK in 2009, as illustrated in the following chart:-



2.4.5 Tool Hire Market Structure –Share by Number of Employees 2009

The following chart illustrates how the Tool Hire Industry is segmented by number of employees in 2008:-

Figure 16: Tool Hire Industry Structure - Share by Number of Employees by Volume 2009

2.5 Tool Hire Company Average Sales Performance 2004-2013

The following section illustrates the average performance of a Tool Hire company within the definition of this report in terms of revenue, profit, assets, liabilities and net worth.

2.5.1 Tool Hire Market Average Sales Revenue 2004-2013

The following table illustrates the average sales revenue of the Tool Hire market since 2004 and forecasts to 2013:-








Figure 20: Tool Hire Market Average Sales % Change 2004-2013

		_
	SAMPLE	
Following by aroun economy end use		my Financials d in 2008 tors of the er of key
During 20 equate th the indus divestme		s of 4% roughout pot
Given the initiatives nationalis may wan the UK T		ing PPP part pending notations for
Neverthe 2009, lec more pos element with fore Olympic		in late 010 are lition, an edium term 2012 as

2.5.2 Tool Hire Companies' Average Profitability 2004-2013

The following table illustrates the average profit levels of the Tool Hire market since 2004 and forecasts to 2013:-




Figure 22: Tool Hire Market Average Profitability % Change 2004-2013

	SAMPLE	
		ny Financials
The abovy years, wi indication and margon highlighti		ecent 8 pressure tion of 39%
2009 exp return to 2010, inc provide s are unlike until late		fore a mid – late should ough these e market
These fa are prima inflationa companio		at present As ire
In additic into rising but rising return to providers profitabili		ed through ig a slow from a on Tool Hire ed on industry.

2.5.3 Tool Hire Market Average Assets 2004-2013

The following table illustrates the combined assets of an average Tool Hire market since 2004 and forecasts to 2013:-

Figure 23: Tool Hire Market Average Total Assets 2005-2013

3. Tool Hire Company Rankings

3.1 Introduction to the Rankings

The following section ranks the companies identified in the previous chapter by various key financial indicators. It should be noted that each company will have varying degrees of activity within this sector and will include an element of variation in terms of product and service portfolio.

Where possible, we have used the financial information reported by each company. However, for small and medium sized companies reporting obligations are less strict and these companies are not obliged to disclose turnover, profit before tax and other information such as number of employees etc. Where this data does not exist, MTW have provided an estimate based on previous performance, industry averages, other financial indicators and background knowledge of the industry.

Whilst we endeavour to attain high levels of accuracy, it should be borne in mind, therefore, that the rankings and other information provided within this report may contain an element of estimation.

3.2 Tool Hire Companies' Sales Estimates & Turnover Rank

3.2.1 Tool Hire Ranking by Turnover - 2008

The table illustrates our estimates of the turnover rank for each Tool Hire company in 2008:-

	Гавто	30. Ram	ling by i	umover 2008 -				
1.			27. T			53. Bu		
2.		ny Ltd	28. L		Plants	54. Ac		
3.		td	29. F		lire	55. Ac		
4.			30. C			56. Di		
5.			31. Т			57. Ha		
6.	SAMPLE		32. T	SAMPLE	td	58. CC	SAMPLE	
7.			33. S			59. Pr		þ
8.			34. B			60. Hi		
9.			35. C		td	61. D		
10.			36. F			62. Ca		
11.		þ	37. V			63. R		
12.			38. C			64. La		
13.			39. Т			65. La		
14.			40. N			66. Ku		
15.			41. C			67. H		
16.			42. K			68. A1		
17.			43. E			69. In		
18.			44. F			70. Mi		
19.		_td	45. F			71. Hi		
20.		es	46. F			72. No		
21.			47. F			73. Rs		
22.			48. K			74. Ar		
23.			49. H			75. X		
24.		Ltd	50. A			76. Me		
25.			51. A			77. Sc		
26.		es Ltd	52. Than			78. To	naon	

Table 30: Ranking by Turnover 2008 - Tool Hire Providers

Source: MTW Research / Company Accounts

3.2.2 Individual Tool Hire Company Sales Revenues

The following table illustrates the estimated turnover for each company for 2008:-

Table 31: Turnover Estimates (£M) 2008 - Tool Hire Companies

Ţ	rading Name	2008	Turnover	Tr <u>adi</u>	ing Name	2008 Turnover
s			£470.0	DI		£0.4
A		y Ltd	£215.0	ĸ		£0.3
		4	£166.0	Ex		£0.3
B			£95.0	Ra		£0.3
			£85.0	Re		£0.3
J			£70.0	Pe		£0.3
			£55.0	P٤		£0.3
1	SAMPLE	(Toolmart	£45.0	Kin	SAMPLE	£0.3
V			£25.0	He		£0.3
			£20.0	Ast		£0.3
\$			£10.0	Ac		£0.3
J			£10.0	Tra		£0.3
q			£6.5	Bul		£0.2
6			£6.0	Ac		£0.2
B F			£3.7	Ac		£0.2
			£3.2	Dir		£0.2
9			£3.1	Ha		£0.2
6			£2.7	Cc		£0.1
F		td	£2.1	Pr€		£0.1
		S	£1.9	Hir		£0.1
ļ			£1.4	D 8 Co		£0.1 £0.1
F T			£1.2	Ca R I		£0.1
1 1		td	£1.0 £0.9			£0.1
A K			£0.9 £0.9	Lac Lat		£0.1
		s Ltd	£0.9	Ku		£0.1
-		5 LIU	£0.7	H 4		£0.1
l il		Plants Ltd	£0.7	A1		£0.1
Ă		ht Hire Ltd	£0.7	Inv		£0.1
l d			£0.6	Mic		£0.1
$\begin{bmatrix} 1 \end{bmatrix}$			£0.6	Hir		£0.1
		td	£0.6	No		£0.1
s			£0.6	Rs		£0.1
S B			£0.6	Arr		£0.1
d		td	£0.5	ΧЦ		£0.1
F			£0.5	Мо		£0.1
V			£0.5	So		£0.1
d			£0.5	То		£0.1
			£0.4			
N_			£0.4			
					Source: MTW Researc	h / Company Financials

3.3 Tool Hire Company Ranking by Profit

The following table illustrates our estimates of the rank by profit for each of the Tool Hire providers in 2008:-

1.			27. U			53. A		
2.		ny	28. F		Hire	54. A		
3.		td	29. C			55. C		
4.			30. T			56. H		
5.			31. T		d	57. C		
6.	SAMPLE		32. S	SAMPLE		58. F	SAMPLE	td
7.	<i>•••</i> ••• 		33. B	•/ ==		59. H	•/ ••/ ==	
8.			34. D		td	60. C		
9.		н	35. P			61. ¢		
10.			36. V			62. F		
11.			37. D			63. L		
12.			38. T			64. L		s
13.			39. M			65. K		
14.			40. D			66. H		
15.			41. K			67. A		
16.			42. E			68. I		
17.			43. R			69. N		
18.		_td	44. R			70. H		
19.		es	45. P			71. N		
20.			46. P			72. F		
21.			47. K			73. A		
22.			48. H			74. >		
23.		Ltd	49. A			75. N		
24.			50. A			76. S		
25.		es	51. T			77. T		
26.	· · · g • · · • • • · · · · •		52. B	- .	 d	78. \		
	Source: MTW Research / Company Accounts							

Table 32: Ranking by Profit - Tool Hire Companies

3.4 Company Ranking by Total Assets

The following table illustrates our estimates of the rank by total fixed and current assets for each of the Tool Hire providers in 2008:-

Table 33: Ranking by Assets 2008– Tool Hire Providers						
1.]	41. E			
2.			42. T		.td	
3.		ny Ltd	43. F			
4.		td	44. H			
5.			45. F			
6.			46. T			
7.	SAMPLE		47. N	SAMPLE		
8.			48. N			
9.			49. C			
10.			50. T			
11.			51. F			
12.			52. (
13.		d	53. A			
14.			54. F		_td	
15.			55. L		6	
16.			56. T			
17.			57. L			
18.		es	58. K		1	
19.			59. S			
20.			60. F			
21.		Ltd	61. K			
22.			62. C			
23.			63. H			
24.			64. E		td	
25.			65. K			
26.			66. A			
27.		es Ltd	67. C			
28.		Plants Ltd	68. A			
29.			69. H			
30.			70. C			
31.		ent Hire Ltd	71.H			
32.		Ltd	72.) 72. I			
33.			73. li 74. n			
34. 35.			74. N			
35. 36.			75. H 76. N			
30. 37.		d	76. N 77. A			
37.		Ltd	77. A 78. A			
38.						
40.		4				
40.		_r	Source	: MTW Research / (Company Accounts	
			000100			

3.5 Company Ranking by Net Worth

The following table illustrates our estimates of the rank by net worth for each Tool Hire Provider in 2008:-

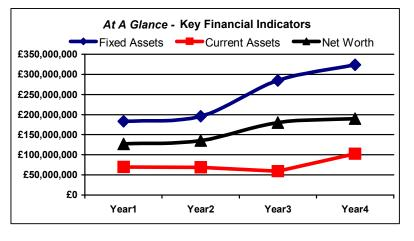
Table 34: Ranking by Net Worth– Tool Hire Companies

4. Tool Hire Company Profiles

Sample Ltd - Company Overview & 'At a Glance'

Sample Road Sample Postcode Sample Tel: Sample

Sample Company Ltd is a private limited with share capital company, incorporated on November 1, 1947. The company's main activities are recorded by Companies House as "The hire of nonoperated plant and machinery within the UK." In late 2009, the company has an estimated xxxx employees.



To year end 30/04/08, Sample Ltd is estimated to have achieved a turnover of around £215 million. Pre-tax profit for the same period is estimated at around £20 million.

The following table briefly provides a top line overview on Sample Ltd:-

Company Name	Sample Ltd
Brief Description of Activities	The hire of non-operated plant and machinery within the UK.
Parent Company	Sample PLC
Ultimate Holding Company	Sample PLC
Estimated Number of Employees	ххх
Senior Decision Maker / Director	Sample

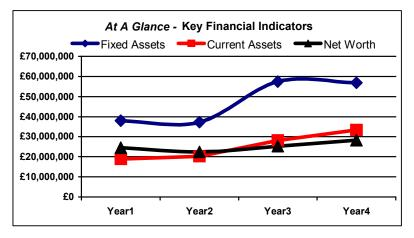
The following table illustrates the company's key performance indicators for the last 4 years:-

Sample - 4 Year KPIs to Year End 30/04/08							
Key Indicator £	Year End 30/04/05 (Year1)	Year End 30/04/06 (Year2)	Year End 30/04/07 (Year3)	Year End 30/04/08 (Year4)			
Fixed Assets	£183,424,000	£196,223,000	£285,087,000	£323,750,000			
Current Assets	£69,867,000	£69,171,000	£59,332,000	£102,724,000			
Current Liabilities	£35,660,000	£62,961,000	£140,945,000	£171,540,000			
Long Term Liabilities	£90,596,000	£66,830,000	£22,979,000	£64,975,000			
Net Worth	£127,035,000	£135,603,000	£180,495,000	£189,959,000			
Working Capital	£34,207,000	£6,210,000	-£81,613,000	-£68,816,000			
Profit per Employee	-£5,945	£2,692	£3,156	£9,824			
Sales per Employee	£77,502	£79,355	£80,566	£88,879			

Sample Plc - Company Overview & 'At a Glance'

Sample Road Sample Postcode Tel: Sample

Sample Plc is a private limited with share capital company, incorporated on April 19, 1971. The company's main activities are recorded by Companies House as "The hire of tools and equipment, including drills, concrete mixers and breakers for tradesmen and other equipment ranging from mini-excavators



to wallpaper strippers." In late 2009, the company has an estimated xxxx employees.

To year end 31/07/08, Sample Plc is estimated to have achieved a turnover of around £95 million. Pre-tax profit for the same period is estimated at around £4.5 million.

The following table briefly provides a top line overview on Sample Plc:-

Company Name	Sample Plc
Brief Description of Activities	The hire of tools and equipment, including drills, concrete mixers and breakers for tradesmen and other equipment ranging from mini-excavators to wallpaper strippers.
Parent Company	Sample LIMITED
Ultimate Holding Company	Sample PLC
Estimated Number of Employees	xxx
Senior Decision Maker / Director	Sample

The following table illustrates the company's key performance indicators for the last 4 years:-

Sample Pic - 4 Year KPIs to Year End 31/07/08								
Key Indicator £	Year End 31/12/05 (Year1)	Year End 31/07/06 (Year2)	Year End 31/07/07 (Year3)	Year End 31/07/08 (Year4)				
Fixed Assets	£37,985,000	£37,207,000	£57,480,000	£56,811,000				
Current Assets	£18,878,000	£20,234,000	£28,070,000	£33,406,000				
Current Liabilities	£14,634,000	£31,914,000	£56,314,000	£61,277,000				
Long Term Liabilities	£17,684,000	£3,109,000	£3,997,000	£644,000				
Net Worth	£24,545,000	£22,418,000	£25,239,000	£28,296,000				
Working Capital	£4,244,000	-£11,680,000	-£28,244,000	-£27,871,000				
Profit per Employee	£5,342	-£10,077	£3,578	£3,033				
Sales per Employee	£63,014	£68,803	£66,900	£71,339				

Additional Market Reports Available from MTW...

MTW Research are a publisher of high quality market research reports in the UK DIY market, Business to Business sectors, Building & Construction and Home



Improvement products markets.

Our easy to reference and digest reports are researched, written and compiled by experienced and qualified marketing professionals, who have experience both in terms of undertaking detailed market research in these sectors and operating marketing departments within other research companies.

MTW Research are not linked to any other market research company or other organisation active in the UK building, construction and DIY markets, as such we are able to offer original research reports from a fully independent viewpoint and offer

fresh perspective on the markets we research.

Our reports are researched, written and compiled by experienced and qualified marketing professionals, who have experience both in terms of undertaking detailed market research in these sectors and operating marketing departments within other research companies.

MTW Research **Research & Analysis** reports are typically 60-80 pages in length, providing detailed market and product size and trend information on a wide range of Building Product markets, Business to Business and Home Improvement Sectors. The reports are primarily aimed at manufacturers, importers, distributors, contractors and other suppliers to the UK DIY, Construction and Business to Business markets, though are also read and used by consultancy companies, marketing agencies, other market research companies, financial institutions and a range of other companies both in the UK and abroad.

MTW's **Rank & Profile Reports** provide a deeper insight into the market sales, trends, profitability and other key aspects and issues in a number of markets in the UK DIY, Construction and Home Improvement industries. The reports also provide company profiles and incorporate an 'at a glance' financial health chart, enabling the reader to guickly gauge the recent performance of a company These reports are typically 100-200 pages in length and represent excellent value for money as well as providing vital market intelligence and instant sales leads.

See overleaf for our up to date report list and prices....

REPORT PRICE LIST 2009

REPORT TITLE	Month	Year	Report Type	Price
Access Equipment Market	April	2008	Rank & Profile	375
Bathroom Retail Market	February	2009	Rank & Profile	375
Bedroom Furniture Market	March	2008	Rank & Profile	375
Builders & Plumbers Merchants Market	September	2009	Rank & Profile	375
Contract Cleaning Market	November	2008	Rank & Profile	375
Commonwealth Games Construction	November	2007	Research & Analysis	565
DIY Retailers Market	July	2008	Rank & Profile	375
Electrical Wholesale Market	September	2008	Rank & Profile	375
FM Outsourcing Market	October	2008	Rank & Profile	375
Garden Centre Market	September	2008	Rank & Profile	375
Hotel Market	June	2008	Rank & Profile	375
House Builders Market	July	2008	Rank & Profile	375
Kitchen & Bathroom Distributors Market	Мау	2008	Rank & Profile	375
Kitchen Retailers Market	July	2009	Rank & Profile	375
Lighting Retailers Market	December	2008	Rank & Profile	375
Local Authority Expenditure Statistics	October	2007	Research & Analysis	565
Rainwater Harvesting Market	April	2008	Research & Analysis	565
Shopfitting Market	January	2009	Rank & Profile	375
Social Housing Providers - ALMOS	March	2009	Rank & Profile	375
Stationery & Writing Instruments Market	August	2007	Rank & Profile	375
Tool Hire Market	October	2009	Rank & Profile	375
Underfloor Heating Market	Мау	2009	Rank & Profile	375

Visit our website at www.marketresearchreports.co.uk For FREE SAMPLES & Further Information

Additional Databases & Mailing Lists Available....



MTW Research are a publisher of high quality, market research reports and provide a wide range of databases for the UK construction, building products and home improvement industry. Our databases are compiled by research professionals who have been researching and writing market reports in the building, construction and home improvement industry since 1999, ensuring more relevant databases and mailing lists.

All MTW's databases are supplied as multi-use, unlike many other list providers who will charge extra for this, and include contact names for the head of purchasing or senior decision maker, alongside full address and telephone details. In addition, most of the databases we supply segment the companies by turnover, enabling more targeted marketing by our clients, providing quality sales leads quickly and cost effectively.

In addition to the 'off the shelf' multi-use databases listed overleaf, MTW also offer a Bespoke Database Service, for tailor-made databases & mailing lists. For Information on MTW's Bespoke Database Service, visit our website www.marketresearchreports.co.uk.

All MTW databases include the following key benefits, ensuring a higher quality, added value service to all lists supplied:-

- **Simple & Cost Effective Pricing** fixed price for all databases, our prices represent excellent value for money.
- **Full Data Compliance** Screened against all relevant mailing & telephone preference services & supplied in a format compatible with all database software
- *Multi-use Databases* We place no limitations on how many times or how you use the data supplied by us.
- **Focused on B2B** We are focused on B2B data, and our longstanding experience in researching the construction and building products markets means we are best placed to meet your database requirements we understand your industry.
- **Fast Database Supply** Our multi-use databases are available to purchase immediately and are usually despatched the same day as ordered, e-mail delivery is usually achieved within 2 hours.
- **Created Specifically For You** MTW's multi-use databases are produced specifically for manufacturers and distributors to increase their sales through a particular channel, resulting in a more relevant and useful listing.

See overleaf for our up to date database list and prices....

DATABASE PRICE LIST 2009

DATABASE TITLE	Publish Date	Price	Total Records
Bathroom Retailers & Installers Market Database & Mailing List – UK	January 2008	350	1700+ multi-use
Builders & Building Contractors Market Database & Mailing List – UK	July 2008	350	1200+ multi-use
Builders Merchants Market Purchasing Database & Mailing List – UK	March 2008	350	1300+ multi-use
Control Panel Builders Database & Mailing List – UK	September 2008	350	640+ multi-use
Electrical Wholesalers Market Database & Mailing List – UK	January 2008	350	2,500+ multi-use
Garden Centres Market Database & Mailing List – UK	July 2009	350	2,200+ multi-use
Housing Associations Market Database & Mailing List – UK	February 2008	350	4,700+ multi-use
Public Sector Building Contractors Market Database & Mailing List	March 2009	350	1750+ multi-use

In addition to the 'off the shelf' multi-use databases listed above, MTW also offer a Bespoke Database Service, for tailor-made databases & mailing lists from our main database of 3.5 million companies which is updated on a rolling basis.

For Information on MTW's Bespoke Database Service, visit our website at www.marketresearchreports.co.uk

Visit our website at

www.marketresearchreports.co.uk

For FREE SAMPLES & Further Information